

How to combat cyanobacterial blooms: strategy toward preventive lake restoration and reactive control measures

Jasper M. Stroom : W. Edwin A. Kardinaal

Received: 12 May 2015/Accepted: 23 July 2016/Published online: 11 August 2016 © The Author(s) 2016. This article is published with open access at Springerlink.com

Abstract Water managers worldwide are facing the serious problem of dense blooms of cyanobacteria in surface waters. In the quest for the optimal method to combat cyanobacterial dominance, many questions and many possible solutions arise. This paper presents a three-phase strategy to fight harmful cyanobacterial proliferation. Water managers who apply this strategy can generate a tailor-made set of measures. The three phases consist of (1) defining the ecological water quality targets of the waterbody in question, (2) assessing its current ecological state, and (3) selecting

Guest editors: Petra M. Visser, Bas W. Ibelings, Jutta Fastner & Myriam Bormans/Cyanobacterial blooms. Ecology, prevention, mitigation and control.

Electronic supplementary material The online version of this article (doi:10.1007/s10452-016-9593-0) contains supplementary material, which is available to authorized users.

J. M. Stroom (🖂) Waternet, Korte Ouderkerkerdijk 7, 1096 AC Amsterdam, The Netherlands e-mail: jasper.stroom@waternet.nl

J. M. Stroom

Department of Aquatic Microbiology, Institute for Biodiversity and Ecosystem Dynamics, University of Amsterdam, PO Box 94248, 1090 GE Amsterdam, The Netherlands

W. E. A. Kardinaal

KWR Watercycle Research Institute, Groningenhaven 7, 3433 PE Nieuwegein, The Netherlands

which measures will yield optimal results. The paper provides assistance in the quantitative diagnosis of the state of both shallow and deep temperate freshwater lakes by means of a lake system analysis, and presents a survey of measures. Measures are divided into two sets. Preventive measures are based on switching to a clear state (shallow lake) or reducing the overall cyanobacterial biomass (deep lake). They are subdivided into nutrient reduction, hydromorphological adjustments, and food web management. Concerning nutrient reduction, in many situations phosphorus management alone should suffice. Nitrogen management can be important to increase the species diversity of macrophytes, or to relieve downstream (marine) consequences. Control measures (including mitigation) have a direct impact on cyanobacterial blooms by biomass removal, flushing, or mixing; however, the number of proven technologies is limited.

Introduction

Dominance of cyanobacteria in phytoplankton communities creates undesirable situations in fresh, brackish, and salty waters worldwide. Dense cyanobacterial blooms may lead to serious health consequences for cattle, wildlife, pets, and humans (Carmichael 1992; Paerl et al. 2001; Huisman et al. 2006). Such blooms prevent the full use of the affected waterbody; for example, cattle cannot drink the water, recreation is prohibited, and water intake for drinking water production is hampered. Climate change may lead to an increase in cyanobacterial blooms in the near future (Paerl and Huisman 2009). Water managers have to act to combat the causes and consequences. The question arises where and how to start the action, what measures are available, and which measures are the most suitable. The set of possible measures to reduce these harmful blooms range from technical applications based on the direct reduction in cyanobacterial biomasses or scums, to intervention in a lake's ecological state. There are limits and caveats to every approach. Cyanobacterial scum layers in small ponds obviously require a different approach compared to cyanobacterial blooms in reservoirs, large lakes, or marine deltas. The type of measure can be defined based on the targets that need to be met, the time frame, the available budget, the influences of different stakeholders, and the set of feasible measures.

Numerous projects have failed to achieve clear waters without cyanobacterial dominance (Søndergaard et al. 2007). To our knowledge, only a limited number of publications on quantified lake assessment also explain why certain measures are chosen to implement. This paper can help lake managers to apply an assessment strategy and select the optimal measures, based on an ecological and technical approach. All types of waterbodies are addressed as "lakes" unless stated otherwise. The procedure presented is based on small- to medium-sized (an area of up to several km²), lentic, fresh to mildly brackish, temperate inland waters. Both shallow polymictic lakes and deeper monomictic and dimictic lakes are covered.

Implementing the strategy

The strategy consists of three phases (see Fig. 1): (1) defining the ecological water quality targets for the lake in question, (2) assessing its current ecological state by means of a lake system analysis and (3)

selecting which measures will yield optimal results. Two main approaches to avoid cyanobacterial proliferation or their unwanted effects are differentiated, namely taking preventive measures and taking control measures. Preventive measures are aimed at achieving long-term improvement of a lake's aquatic ecosystem. Control measures are used to reduce (the nuisance of) cyanobacterial blooms in a direct manner. The latter measures are not designed to improve the ecological or biochemical water quality as such. There is a thin line between control and mitigation. Here they are collectively identified as control measures. Both preventive and control measures should be explored in order to select the most suitable measure(s) in terms of efficacy, side effects, and feasibility.

Parts of this strategy are supported by a knowledge base that is currently under construction: the Lake Ecological and Cyanobacterial Diagnosis and Measures (LECoDaM) knowledge base. LECoDaM displays the two approaches (collapsed) mentioned above: control and prevention (Fig. 2). It contains measures, described in terms of leading principle, preconditions, potential risks, efficacy, implementation, side effects, and cost. Supplementary, the "Nutrients" block supports the quantification of nutrient loading calculations for lake assessment purposes (see "Lake system analysis" section).

Ecological targets

The ecological water quality targets to be met (phase 1, Fig. 1) depend mainly on the function(s) of a lake:

Bathing and recreational water. For recreational use, toxins and particularly cyanobacterial scums pose risks of illness and mortality. Cases of illness and mortality of cattle and pets have been reported worldwide (Chorus and Bartram 1999; Codd et al. 2005; Paerl and Huisman 2008; Faassen et al. 2012; Lürling and Faassen 2013). Incidents with human exposure to cyanobacteria in recreational/bathing waters and subsequent serious health problems have rarely been reported. The EU bathing water regulation specifies that exposure to cyanobacterial blooms "should be avoided"-a course of action that is open to interpretation. National and regional regulations differ worldwide and can be based on

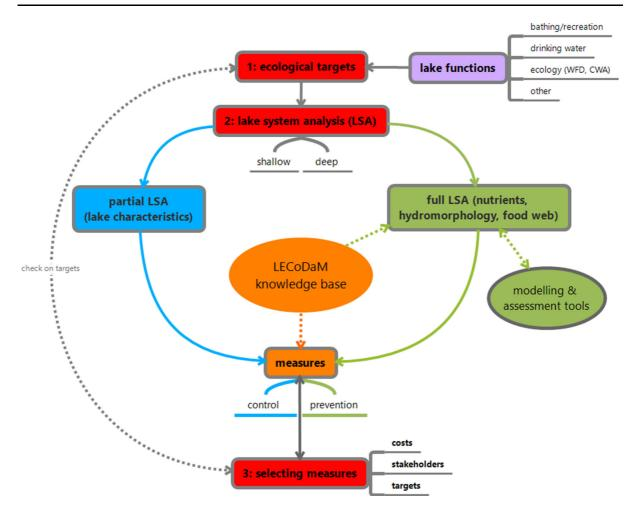


Fig. 1 Three phases of the strategy toward preventive lake restoration (green/right) and reactive control measures (blue/left)

cyanobacterial cell counts, biomass, or toxicity (Chorus 2012; Ibelings et al. 2014).

• Drinking water. A provisional guideline value of $1 \ \mu g \ l^{-1}$ has been adopted by the World Health Organization (WHO) for microcystin-LR in drinking water (Chorus and Bartram 1999). The potential toxin production of cyanobacteria makes cyanobacterial dominance in drinking water reservoirs undesirable, since it might require an extra purification process to degrade the cells and toxins, for instance by ozone or chlorination (see "Biomass removal" section), or peroxide and/or UV treatment (Cornish et al. 2000; He et al. 2012). Moreover, large cyanobacterial biomasses may cause anoxia near the sediment of stratified reservoirs, which could

induce the internal loading of several toxic metals [e.g., manganese (Du 2004)], threatening drinking water quality.

- *Ecology.* Targets might be set by national or regional legislation, for example the European Water Framework Directive (WFD) or the US Clean Water Act (CWA). In general, biodiversity improves ecological values. Especially, cyanobacterial dominance is considered a symptom of poor water quality.
- Other. Another lake function can be fishery, which might have targets that conflict with the abovementioned targets. The cyanobacterial blooms experienced by civilians might force water managers to specify targets like preventing odor from scums or anoxia in urban ponds.

Fig. 2 Structure of the LECoDaM knowledge base in a collapsed form. A *"plus"* sign indicates that a branch can be expanded

Lake Ecological and Cyanobacterial Diagnosis and Measures (LECoDaM) knowledge base control prevention anglers aeneric biomass removal atmospheric deposition Ilushing bottom sediment mixing drainage, (sub)surface runoff groundwater nutrients inflow water tree leaves macrophytes sewer-overflow sewer-WWTP stormwater runoff waterfowls hydromorphology food web

Lake system analysis

Scope

A selection from the available spectrum of suitable measures can only be scaffolded by an upfront diagnosis of the lake's aquatic ecology by means of a lake system analysis (LSA, phase 2 in Fig. 1). An LSA can consist of a water balance and nutrient budgets, and information regarding water level management, hydraulic residence time, and other lake specific properties. Defining several preconditions can help to enhance the process toward a LSA and the final selection of measures. Shallow lakes behave different from deep lakes ("Shallow versus deep lakes" section). With respect to nutrients, a single or dual nutrient management strategy can be taken into account ("Phosphorus versus nitrogen" section). Areal nutrient loadings can be quantified ("Quantification of P loading" section) and assessed ("Assessment of P loading" section) in detail.

To improve the understanding of biological interactions, numerous other ecological data might be investigated, strengthening the LSA. These are not explored in this paper. For example, the biomass and community structure of phytoplankton (Brettum and Andersen 2005; Nõges et al. 2010), fish (Benndorf 1990) or macrophytes (Jeppesen et al. 2000), which indicate nutrient limitation and the overall ecological status. Or the light conditions that limit the macrophytes colonization depth. The maximum colonization depth can be estimated with Secchi depth (Canfield et al. 1985; Cooke et al. 2005; Hudon et al. 2000), chlorophyll a (Trolle et al. 2008), extinction coefficient (Hudon et al. 2000) or relative surface irradiation (Lacoul and Freedman 2006). Or the zooplankton-tophytoplankton ratio, indicating whether zooplankton is counterbalancing phytoplankton (Mehner et al.

2008; Beklioglu et al. 2011). Or the zooplankton size distribution, which indicates a fish community structure based on the fact that planktivorous fish are size-selective feeders with a clear preference for larger zooplankton prey (Benndorf 1990, 2005). Or the presence of bivalves like dreissenid zebra and quagga mussels, which are very effective in clearing lakes (Nalepa and Fahnenstiel 1995). The use of dreissenids in measures is discussed in "Preventive measures" section.

To select optimal preventive measures, a full-scale LSA (full LSA in Fig. 1) is strongly advised. The choice of control measures can be based on less detailed information (partial LSA in Fig. 1). For example, lake characteristics, hydrological management, phytoplankton population composition, bathymetry, and residence time might provide ample information.

Shallow versus deep lakes

In the LSA (phase 2, Fig. 1), a most essential distinction to make is lake depth. Here, shallow (polymictic) lakes are defined as having a mean depth of <3 m, based on lakes that can be largely colonized by macrophytes and that do not stratify for long periods in summer (Scheffer 2004; Burks et al. 2006; Beklioglu et al. 2011). Deep (monomictic or dimictic) lakes are defined as having a mean depth of >10 m, based on the lake's incompletely mixed area compared to the total lake area (Sas 1989). Lakes in between these mean depths are referred to as moderately deep lakes.

In shallow nutrient-enriched aquatic systems, two strikingly different alternative and stable states are frequently observed: A clear water state dominated by benthic macrophytes, and a more turbid state dominated by algae (Scheffer 1990; Janse et al. 1998; Körner 2002; Jeppesen et al. 2005; Smith and Schindler 2009). Many freshwater studies show that regime shifts between these two states can be abrupt (Scheffer et al. 2001; Scheffer and Carpenter 2003). Similar regime changes have been observed in shallow brackish ecosystems (Dahlgren and Kautsky 2004). The clear or turbid state depends on a diversity of ecological factors and stabilizing ecological feedback mechanisms. This ecological resilience is able to keep the system in a clear or turbid system in a wide and overlapping nutrient status (Scheffer 1990; Scheffer et al. 1993; Dokulil et al. 2011). In essence, the hypothesis of alternative stable states is widely accepted and has been proven to be empirically adequate for shallow lakes being small (Scheffer et al. 2001; Scheffer and van Nes 2007) or large (Ibelings et al. 2007; Janssen et al. 2014).

At high nutrient loading in shallow lakes, high turbidity and phytoplankton dominance is an almost certainty. Reducing nutrient loads will not induce a gradual shift to a clear water state, due to ecological resilience. After sufficient reduction in nutrient loading, light conditions will improve due to the reduced algal biomass. The colonization depth for macrophytes will subsequently increase. Higher abundances of macrophytes might enable the food web to make a sudden switch to a stable clear water state, with further stabilizing consequences: Macrophyte-colonized periphyton can take over the primary production from phytoplankton (Strand and Weisner 2001; Vadeboncoeur et al. 2003). Macrophytes also reduce wind fetch-induced turbidity. Macrophytes provide shelter for predator fish, reducing the number of zooplanktivore and benthivore fish species, and increasing zooplankton and thus spring clarity. Spring clarity in its turn will enhance macrophyte germination (Meijer 2000). Macrophytes can produce allelochemicals which might reduce algae growth (Scheffer et al. 1993; Hilt and Gross 2008). On the other hand, macrophytes might enhance denitrification reducing nitrogen levels, enhancing sediment phosphorus release in the process (Hilt et al. 2006; Veraart et al. 2011). The root uptake of macrophytes creates another route of potential internal loading (Welch and Cooke 1995). This might help to induce a cyclic shift from clear to turbid and vice versa (van Nes et al. 2007; Mihaljević et al. 2010).

At low nutrient loading in shallow lakes, there is also one possible stable state: clear, macrophyte dominated, low turbidity. At intermediate nutrient loadings, both options are possible (clear or turbid), due to hysteresis based on lake history and, for instance, the above-mentioned increase in internal nutrient loading. The threshold loading (the "critical" loading, see "Assessment of P loading" section) to switch from turbid to clear is lower than the threshold to switch from clear to turbid conditions.

Deep lakes are in general clearer than shallow lakes due to higher sediment losses (Søndergaard et al. 2005c). Deep lakes are similar to shallow lakes at low and high nutrient loading in terms of planktonic biomass dominance. The influence of fish and macrophytes, though, might be very limited if the littoral zones are marginal compared to the epilimnetic volume of water in the pelagic zone (Jeppesen et al. 1997; Sollie et al. 2008). This minor influence of the littoral food web is the main reason why hardly any nutrient-related hysteresis effects are observed in many deep lakes (Scheffer 2001; Sachse et al. 2014). In typical deep lakes, there are no significant alternate states, but there will be decreasing algal biomass at decreasing nutrient levels in a sigmoid curve (Scheffer 1990; Scheffer et al. 1993). If in deep lakes nutrients are limiting algae growth, lowered internal and external nutrient loadings will result in less algal biomass, though some hysteresis may occur as a result of the overwintering strategy of several cyanobacterial genera in lake sediments, for example genera like Dolichospermum (formerly called Anabaena), Cuspidothrix, Aphanizomenon, Cylindrospermopsis, Gloeotrichia, and Nodularia produce akinetes to overwinter in lake sediments (Kaplan-Levy et al. 2010). Also sunken Microcystis cells can overwinter in lake sediments (Verspagen et al. 2005; Misson et al. 2012a, b). Wind and bioturbation by benthivorous fish like cyprinids might induce recruitment from sediment (Verspagen et al. 2004). Thus, high cyanobacterial concentrations leave a trail in their benthic stock. Lake sediment phosphorus release (internal loading) will induce a hysteresis effect if only external loading is reduced (see "Other P sources" section).

In lakes that are moderately deep, both the presence and the absence of distinct alternate states are found. Lake Müggelsee (4.9 m mean, 7.9 m maximum depth) seems to have distinct alternate states (Körner 2001), as does Lake Scharmützelsee, which has a large shallow area (up to 6 m) and a deeper part (9.0 m mean, 29.5 m maximum depth, Hilt et al. 2010). In an analysis of 300 lakes, Körner (2002) showed a more gradual macrophyte abundance in lakes of 5–10 m maximum depth compared to shallower lakes.

Phosphorus versus nitrogen

1997). Considering that phosphorous (P) and/or nitrogen (N) are the main limiting nutrients for algae growth, choosing which nutrient(s) to reduce is an important starting point for the LSA. The choice can be based on ecological and financial efficacy. For inland waters, it has been widely accepted that the focus for reducing algae blooms can be on P reduction to switch lakes to a clear state (Sawyer 1952; Vollenweider 1968; Schindler 1974; Rast et al. 1983; Smith 1983; Jeppesen et al. 2002; Schindler et al. 2008). Important aspect is that many cyanobacterial species can use gaseous nitrogen (N₂) as an N source (Reynolds 1984). This N_2 fixing has high energy requirements and might be limited by light availability. Cyanobacteria with N2-fixing capacities switch immediately to assimilate NH₄ when it is available (Ferber et al. 2004; Finlay et al. 2010; Paerl et al. 2011). But still, inducing an N limitation might shift algae composition toward these N2-fixing species and thus ineffectively reduce or even promote cyanobacterial blooms. And a single P management strategy has proved to be successful in many restoration programs (Smith and Schindler 2009).

But the value of reducing N loading as additional management measure is subject to debate (Moss et al. 2005; Lewis and Wurtsbaugh 2008; Sterner 2008; Conley et al. 2009; Paerl 2009; Scott and McCarthy 2010; Paterson et al. 2011; Lewis et al. 2011; Paerl et al. 2011; Paerl and Otten 2013; Schindler 2012; Moss et al. 2013; Müller and Mitrovic 2015).

For lake management, it is crucial which nutrient has to be included in the LSA and choice of measures. Important aspects of the debate on N and P in water management are touched upon below. These aspects are the N cycle and measures, nutrient limitation and N:P ratios, macrophyte development, and downstream consequences.

N cycle and measures

The N cycle is complex and has widespread diffusive and atmospheric sources (Carpenter et al. 1998; Robertson and Vitousek 2009; Elser et al. 2010). Sources of N are largely anthropogenic (influent of wastewater treatment plants, agriculture, and fossil fuels), and N can be transported by water, groundwater, or air. Processes controlling N losses to the atmosphere include ammonification, denitrification, nitrous and nitric oxide production, and products of the anammox reaction. Nitrogen (N_2) fixation by cyanobacteria, on the other hand, is an N gaining process (Robertson and Vitousek 2009; Paerl 2009). The net effect of these gaseous fluxes is usually loss of N to the atmosphere, but the amounts of N gained or lost through atmospheric fluxes are much harder to predict or influence compared to P which has no gaseous atmospheric cycle (Schindler 1977; Robertson and Vitousek 2009). Local measures like crop, fertilizer, or fuel management might be beyond the control of lake managers. In essence, N is hard to manage. Nitrogen management will often be a regional scale matter that is beyond the scope of the lake manager, and costly (Schernewski and Neumann 2002; Neumann and Schernewski 2005).

Nutrient limitation and N:P ratios

Total nitrogen (TN)-to-total phosphorus (TP) ratios in freshwater lakes can range from 1 to 250 by mass (Downing and McCauley 1992), but are typically confined to between 5 and 60 (Downing et al. 2001; Xu et al. 2010; Orihel et al. 2012). Mean summer TN:TP ratios are generally high in oligotrophic lakes and low in hypertrophic lakes, suggesting that the ratio reflects the anthropogenic source of nutrients (Downing and McCauley 1992). During the growth season, the N:P ratio generally decreases due to denitrification losses and sediment phosphorus release (Moss et al. 2013).

But at high, non-limiting nutrient levels, neither nutrient concentrations nor nutrient ratios will have any explanatory meaning (Sas 1989; Moss et al. 2005; Paerl et al. 2011; Paerl and Otten 2013). Other factors besides N or P will limit growth. In those cases, even strong nutrient reduction will have no effect, as shown regarding P reduction by Jeppesen et al. (2002), Søndergaard et al. (2005a), and Moss et al. (2005). This underlines the statement that absolute individual concentrations determine nutrient limitation and thus species composition and abundance (Reynolds 1999; Kolzau et al. 2014). This also implies that statistical scrutiny of ecological effects of N:P ratios with data including high non-limiting nutrient levels will generate unforeseeable results. The suggestions that fluctuations in key variables can be a better predictor of plankton community than averages (Pomati et al. 2012) and that studies should focus on smaller temporal scales (Wagner and Adrian 2011) seem valuable. Nutrient loading and concentrations might vary within days, months, and seasons, influencing the possibilities for macrophyte development and cyanobacterial blooms.

Macrophyte development

In terrestrial and aquatic ecosystems, higher species richness can be related to environments with medium or low food availability. Up to a certain point, biodiversity increases with the number of limiting resources, implying that a higher budget of the potential limiting resources will yield a reduced diversity (Tilman et al. 1982; Tilman 1986; Bobbink et al. 1998; Interlandi and Kilham 2001; Miller et al. 2005; Moss et al. 2013). If N and/or P are available in surplus, the species that are highly efficient in N and/or in P will lose competitive power. Without other limiting nutrient resources, the fastest grower will dominate. Dual limitation increases species richness compared to single limitation.

James et al. (2005) found highest species diversity below a mean winter nitrate threshold of 2 mg N l^{-1} . Related to low macrophyte abundance, several papers draw comparable conclusions: a summer TN threshold of 2 mg N l^{-1} irrespective of TP concentrations (ranging from 0.03 to 0.2 mg $P l^{-1}$) (González Sagrario et al. 2005), an NO₃ threshold of 2 mg N 1^{-1} (Lambert and Davy 2011), and a TN threshold of $1-2 \text{ mg N l}^{-1}$ (Kosten et al. 2009). Another conclusion of Kosten et al. (2009) was that macrophytes will remain more abundant (>20 %) if either TP or TN is very low. González Sagrario et al. (2005) drew the same conclusions with respect to low TN. Jeppesen et al. (1990) related maximum colonization depth of macrophytes to summer TP ($r^2 = 0.8$). Jeppesen et al. (2000) related species richness unimodally to TP (in the range 0.02–1.0 mg P 1^{-1}). The highest species richness was found below 0.05 mg P 1^{-1} , and the maximum colonization depth declined at increasing TP.

There seems little disagreement that low nutrients, especially NO_3 and TN, favor the abundance and species richness of submerged macrophytes. It also seems undisputed that a clear water state with macrophytes can be achieved at low TP concentrations at indiscriminative TN levels. Species richness and acceptable P loading might be increased at lower TN levels. Especially for the management of lakes with high acceptable P loadings, it might be relevant to check on N budgets. Such lakes are typically small and shallow (see "Assessment of P loading" section). If macrophytes colonize larger areas, denitrification generally increases in the low oxygen lake sediments, which will reduce N concentrations as a result of measures initiated to reduce P concentrations (Hilt et al. 2006; Scheffer 2004; Moss et al. 2013). In cases with low critical P loads, the partly correlated TN concentrations might not obstruct macrophyte development if P loading conditions are met. Those lakes are typically larger and somewhat deeper shallow lakesand deep lakes (see "Assessment of P loading" section).

Downstream consequences

Controls on production and nutrient cycling in estuarine and coastal systems are physically and chemically distinct from those in their freshwater counterparts. Nutrient sources in estuaries have lower N:P ratios due to upstream denitrification (Howarth and Marino 2006). Nitrogen fixing and nitrate assimilation are slowed down in marine waters (Howarth and Cole 1985; Howarth et al. 1988a, b). Moreover, growth rates of N₂-fixing cyanobacteria are lower (Marino et al. 2002). As a result, at higher salinities (>8-12) significant N₂ fixing by cyanobacteria has not been observed (Howarth and Marino 2006; Conley et al. 2009). This very limited N₂ fixing in saline waters strengthens the growth-limiting effects of inorganic N depletion and makes N effectively the limiting compound for algae growth in saline waters (Paerl et al. 2004; Howarth and Marino 2006; Lewis and Wurtsbaugh 2008; Smith and Schindler 2009). Reducing algae production by P limitation diminishes the upstream algae N filter (Paerl et al. 2004). This combination of the standing practice of reducing only P loads and anthropogenically induced increased N loading, transported by water or air, have exacerbated the N-limited downstream eutrophication in saline coastal and marine waters (Paerl et al. 2004; Robertson and Vitousek 2009; Paerl 2009; Smith and Schindler 2009; Paerl and Scott 2010). In general, the induced stoichiometric N:P imbalance has major consequences for the marine phytoplankton communities. The dominant P reduction has been shown to suppress nuisance blooms of colonial Phaeocystis (Burson et al. 2016).

Synthesis: N or P in LSA and measures?

A single P management approach is in most cases adequate. Next to P management, nitrogen management might be relevant to uplift the critical P load in shallow lakes. Species diversity of macrophytes will be impaired at high N concentrations especially if P is not very low. The downstream consequences toward more saline waters might be taken into account if the upstream lakes (and measures) are not stamp-sized compared to saline estuaries and coastal zones. Largescale nitrogen emission measures are beyond the scope of local lake management. The LSA will improve if the N limitation status of the lake is included. Calculating the effective N loading is in most cases not necessary and moreover difficult due to the influence of atmospheric fluxes. In the strategy presented here, the quantification and assessment of nutrient loading are focused on P (see "Quantification of P loading" and "Assessment of P loading" sections).

Quantification of P loading

The P loadings, which are important to determine the trophic state, are expressed in mg P m⁻² day⁻¹ or g P m⁻² year⁻¹. There are several methods to calculate these loadings (under nutrients in Fig. 2).

Waterborne P sources

The P loading of a waterborne source on a lake is calculated by the product of an inflow $(m^3 day^{-1})$ and concentration (g P m⁻³), divided by lake area (m^2) . A water balance model can be used to quantify the majority of waterborne nutrient sources. The water balance can be generated with several tools, ranging from spreadsheet models to numeric hydraulic software. Calibrating the model using a tracer, such as chloride, might improve the water balance substantially. Several sources such as runoff (Sharpley et al. 2013), stormwater inflow (Pitt et al. 2012; Langeveld et al. 2012), and the gross (chemical) groundwater interactions (Grifficen 2006) might have a large influence, but are difficult to calculate or measure in terms of inflow or concentration.

Other P sources

Other nutrient sources as shown in Fig. 2 need a different approach to quantify and express in areal loading: bait by anglers (Niesar et al. 2004; Turner and Ruhl 2007), atmospheric deposition (Peñuelas et al. 2013), tree leaves, macrophytes (Cooke et al. 2005), and waterfowls (Post et al. 1998; Hahn et al. 2007, 2008).

Lake bottom sediment P release (internal loading) should be included in the assessment of nutrient budgets (Burger et al. 2007; Hickey and Gibbs 2009). Lowered external loading will increase the sedimentwater gradient of phosphorus, enhancing the legacy P release. Not addressing the internal P loading from sediment in final measures can delay the total P load reduction by several years, or even as much as 20 years (Sas 1989: Søndergaard et al. 2003, 2005a, 2013; Jeppesen et al. 2005; Köhler et al. 2005). The biochemical processes in lake sediments are complex (Mitsch and Gosselink 1993; Smolders et al. 2006), and the estimation of the amount of mobile P proves to be difficult. An important trigger for lake sediment P release is depletion of oxygen and nitrate during the organic matter breakdown process. If these substances deplete, other oxidants like manganese, iron, and sulfates take over, releasing phosphates (bound in iron oxyhydroxides) in the process. The bioavailable sediment fractions transported in the water column should be evaluated. Thus, the long-term contribution of P bound in sediments should be determined on the basis of different P fractions (Zamparas and Zacharias 2014).

For internal loading and subsurface runoff, at least pore concentrations and total content of P, Fe, and S can be used to estimate P release. P release will increase strongly at molar Fe:P ratio <1 in pore water (Schauser et al. 2006; Geurts et al. 2010), but a dedicated research might be needed to quantify internal loading. In addition, budget calculations in epilimnion and hypolimnion can give a quantitative indication of the net internal loading.

In deep lakes, due to thermal stratification, the bottom P release typically remains confined to the hypolimnion during the growth season of phytoplankton and submerged vegetation. At the lake's overturn in winter, high P concentrations may boost spring diatom and chlorophyte blooms. The sedimentation of sinking phytoplankton will again transport nutrients from the epilimnion to deeper layers and the lake bottom sediment. As claimed by Sas (1989), though, it might be that on an annual basis there is no net P release at all, but just an annual cycle. Kleeberg et al. (2012, 2013) confirmed a comparable interaction in which >50 % of the earlier released Fe and P can coprecipitate within a couple of days during the lake's overturn. In stratified lakes, based on P:Fe:S ratios, an intact or disrupted "ferrous wheel" might control the net phosphorus release to the epilimnion.

Assessment of P loading

Reducing the P loading might reduce the overall algae biomass. In addition, the expected relative cyanobacterial abundancy decreases at lower chlorophyll a concentrations (Canfield et al. 1989; Sas 1989; Downing and McCauley 1992; Duarte et al. 1992; Downing et al. 2001; Watson et al. 1997). Downing et al. (2001) found that in 99 north temperate lakes, chlorophyll a concentrations of ca. 10 μ g l⁻¹ might result in an expected 30 % cyanobacterial fraction, increasing to 80 % at chlorophyll a concentrations of ca. 100 μ g l⁻¹. Below 0.03 mg l⁻¹ TP, the risk of cyanobacteria dominance is 10 %, increasing to 40 % at 0.07 mg l^{-1} TP. Jeppesen et al. (2005) found low cyanobacterial abundances in lake thresholds of $<0.050 \text{ mg} \text{ P} \text{ l}^{-1}$ in shallow lakes and <0.010-0.015 mg P l⁻¹ in deep lakes. A chlorophyll a maximum of 10 μ g l⁻¹ is defined as acceptable for recreational waters as regards toxin content (Chorus 2012).

The calculated lake loadings (see "Quantification of P loading" section) can be assessed by comparing them with the threshold loadings for clear water without cyanobacterial blooms. Shallow (polymictic) and deep (monomictic or dimictic) lakes behave different with decreasing P loading ("Shallow versus deep lakes" section), so does the method to define the acceptable threshold loadings. Also, the conventional terminology for these thresholds differs for shallow and deep lakes. Here the term "acceptable loading" is used if the threshold is applicable to both shallow and deep lakes.

The assessments are based on lakes that are dominated by ecological processes instead of transport. A transport-dominated lake does not generate a eutrophic expression under high nutrient loading but

Table 1	Indication of mod	eled effects of lake	characteristics on	critical P los	ads in shallow lakes
---------	-------------------	----------------------	--------------------	----------------	----------------------

critical P load default	lake 0.9–3.0 mg P	Scena	arios		Effect or	n critic	al P load
$m^{-2} day^{-1}$		min	Default	max	min	max	Remark
Wind fetch	m	100	1000	3000	+++	_	
Mean water depth	m	1	2	4	++++	-	Model overrates effect of shallowness $\leq 1 \text{ m}$
Sediment type	_	Peat	Clay	Sand	_	+	Largest effect on clear to turbid threshold
Marsh zone	%		0.1	100		+	
Hydraulic load	mm day^{-1}	10	20	80	-	++	Largest effect on clear to turbid threshold
Fishery rate	day^{-1}	0	0.00137	0.01	0	0	
N/P load ratio	-	3	10				Switch from N limitation to P limitation

Each scenario has seven lake parameters with respect to the "default lake." The last column gives the effect on the critical P loading. A "min" or "max" shows the effect of a deviation of the default lake on critical P loading, in which "+" indicates an increase, "-" a decrease, and " \bigcirc " a marginal effect based on Janse et al. (2008)

low ($<0.02 \text{ mg P } 1^{-1}$) inflow concentrations due to high flushing rates (Cameron Lake paradox: Dillon 1975; Brett and Benjamin 2007).

In shallow lakes, the concept of at least two alternate stable states implies two "critical" P loading switch points (see "Shallow versus deep lakes" section). These loadings to achieve or maintain a clear state are affected by lake size (wind fetch), bottom sediment composition, depth, retention time, and climate (Janse 2005; Scheffer and van Nes 2007). The critical phosphorus loadings can be calculated with the PCLake model (Janse and van Liere 1995; Janse 1997; van Puijenbroek et al. 2004; Janse 2005), which takes into account interactions between macrophyte recovery and decay, fish, zooplankton, and phytoplankton in shallow lakes (Janse 2005; Nielsen et al. 2014). The model has been calibrated on 43 and validated on 9 lakes (Janse 2005; Janse et al. 2008) and has been subjected to a sensitivity analysis (Janse et al. 2010) and used and validated in several studies (Trolle et al. 2014). An online meta-model (in Dutch) for P-limited lakes is available (URL: PCLakeMeta) for quick analyses (Janse 2005; Janse et al. 2008; Mooij et al. 2010).

For the most common Dutch lakes, which Janse (2005) used for calibration, the critical P loading for turbidification is calculated as $2-5 \text{ mg P m}^{-2} \text{ day}^{-1}$ (0.05–0.1 mg P l⁻¹) and the value for clarification as 0.6–1.0 mg P m⁻² day⁻¹ (0.03–0.05 mg P l⁻¹). In terms of phosphorus concentrations, this fits well with critical concentrations as reviewed by Beklioglu et al. (2011) for north temperate shallow lakes (mainly North America and Europe): 0.025 (clarification)

and 0.15 (turbidification) mg TP l^{-1} , of which the upper limit can be much higher if N is a limiting nutrient.

For a "default" shallow lake, critical P loadings were calculated to be 0.9 (turbid to clear) and 3.0 (clear to turbid) mg P m⁻² day⁻¹ (Janse 2005). An exploration of the sensitivity of critical P loadings on several system characteristics, based on modeled imaginary shallow lakes, is summarized in Table 1. The results show that the reduction in water depth (2-1 m) or fetch (1000-100 m) increases greatly the critical P loading of the default shallow lake. The opposite, an increase in water depth (2-4 m) or wind fetch (1000-3000 m), decreases the critical P loading to a much smaller extent. This is in accordance with a survey of 800 Danish lakes, in which the smaller lakes (<1 ha) were found to be less susceptible to nutrient loading than the larger lakes (Søndergaard et al. 2005b). The relative coverage of macrophytes was highest in the lakes smaller than 10 ha. The results presented in Table 1 are also in line with a survey of 215 lakes in the Lower Rhine floodplain, in which the smaller lakes (<1 ha) had 50 % coverage of macrophytes (n = 124) and the 1–4 ha lakes had 20 % coverage (n = 52). Macrophyte coverage was 50-60 % at a lake mean depth of 0-1 m (n = 109), and coverage of 20 % was found at mean lake depth of 1-2 m (n = 89). At higher lake depths, coverage was well below 10 % (n = 18). TP ranged from 0.02 to 0.40 mg P l^{-1} in the highly covered lakes (van Geest et al. 2003). The results fit rather well with the empirically observed critical P loadings of 0.8 and 1.5 mg P m⁻² day⁻¹ (with summer TP of 0.018 and

lake	Zmax	Zmean	residence	acceptabl	e P-load	remark	tool	reference
			time					
	m	m	У	mg/m²/d	g/m²/y			
virtual	11		0.25-50	0.05	0.02	without	PCLake,	(Sachse et al.
						macrophytes	SALMO-1D,	2014 Fig. 8b)
							GOTM	
	30			0.5	0.2			
	100			0.5	0.2			
	11			2.2	0.8	with macrophytes	-	
	30			1.2	0.5			
	100			0.8	0.3			
Lake Ravn	33	15	1.75	1.4	0.5	50% reduction ->	DYRESM-	(Trolle et al.
						Good Ecological	CAEDYM	2008a; Trolle
						Status (WFD), 6.5		et al. 2008b)
						µg chlorophyll a		
				0.3	0.1	90% reduction ->		
						significant		
						increase depth		
						limit submerged		
						macrophytes		
14 US		10.6 -	0.2 - 700	0.30	0.11	permissible level,	modified	(Rast and Lee
lakes		313				$q_s = 1$	Vollenweider	1978)
							relationship	
				0.59	0.22	excessive level, q_s		
						= 1		
				0.55	0.20	permissible level,		
						$q_s = 10$		
				1.1	0.40	excessive level, q_s		
						= 10		

Table 2	Calculated	acceptable	Р	loads	of	deep	lakes
---------	------------	------------	---	-------	----	------	-------

The virtual lakes with a z_{max} of 11 m are added as comparison; they represent a lake of moderate depth. The q_s is the hydraulic load (see text)

0.040 mg P l⁻¹) in Lake Botshol. This lake has a depth of 1.5–3 m, an area of 2.87 km², a hydraulic load of 45 mm day⁻¹, and an approximate effective fetch of 700 m (Rip 2007; Rip et al. 2005).

For deep lakes, the acceptable phosphorus loadings are expressed as a "permissible" and an "excessive" loading. The approach to define these differs from shallow lakes (see Table 2). Based on inorganic

Fig. 3 Permissible and the excessive P loading from the modified Vollenweider relationship versus q_s (hydraulic load; mean depth-to-retention time ratio). From Rast and Lee (1978, formulae 11 and 12)

phosphorus concentrations of 0.01 mg P l⁻¹ at the spring overturns (Sawyer 1947, 1952; Benndorf 1979), a sedimentation coefficient depending on mean lake depth, and a steady state reactor model, Vollenweider (1975) derived a permissible TP load. An excessive P load was defined as twice the permissible P load. Rast and Lee (1978) and Rast and Thornton (2004) called this the modified Vollenweider relationship (Fig. 3): L_c (P) = (100 + 10 × q_s)/365, in which $q_s = z/\tau$. L_c (P) is the permissible TP load (mg P m⁻² day⁻¹), q_s is the hydraulic load (m/y), z is the mean depth (m), and τ is the hydraulic retention time (yr).

Internal P loading is not explicitly captured in this model, and the model does not take into account timedependent variation in P loads. The modified Vollenweider relationship has been validated on 14 US lakes >10 m mean depth (Rast and Lee 1978). Twelve of these lakes have q_s of between 0.8 and 10 m yr⁻¹. This implies that for these lakes, the theoretical P load boundaries will be between 0.30 and 1.1 mg P m^{-2} day^{-1} . This expression is used to assess four Dutch sandpits 10-13 m mean depth and 0.6-0.9 km² surface area, with q_s of 1–3 m yr⁻¹ (reports Waternet 2010-2014). The yearly excessive and summer permissible P load thresholds seem to be good limits to prevent cyanobacterial blooms in these lakes. The P loads of these lakes are dominated by surface and subsurface runoff, which is relatively low during the growth season. Especially for smaller lakes, both yearly loading and growth season loading should be

assessed, since cyanobacterial blooms might be an instantaneous response to loading.

The acceptable P loadings for deep lakes are generally lower than for shallow lakes (Sas 1989; Jeppesen et al. 2003). Sachse et al. (2014) modified the PCLake model for application in a deep lake. The results indicate the stabilizing influence of macrophytes at moderately deep lakes, increasing the acceptable P loadings (Table 2). Furthermore, larger and deeper lakes can contain a larger absolute amount of biomass, yielding to higher scum forming potential. Cyanobacterial concentrations of 10 μ g l⁻¹ in the center of a lake can impede bathing water functions at the shorelines.

Measures

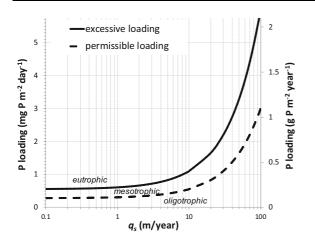
This section provides an overview of measures, differentiated in preventive and control measures, to be used in phase 3 ("Selecting measures" section).

Preventive measures

Preventive measures can be used to ensure that a lake switches (shallow lake) or gradually transforms (deep lake) to a clear state. To achieve a P loading below the acceptable P loading, measures might include:

- Nutrient measures, here that is decreasing the P loading (see "Phosphorus versus nitrogen" section).
- Hydromorphological adjustments, by either indirectly decreasing the P loading or increasing the acceptable P loadings.
- Direct food web management, to induce a switch to a clear state if the P loading is between the critical thresholds.

The nutrient measures and hydromorphological adjustments generate the preconditions, and direct food web management might help to tip the balance. Hydrological measures are intertwined with the sets of nutrient and hydromorphology measures. Food web measures and hydromorphological adjustments will mainly be successful in shallow lakes; they are less relevant in deep lakes, since the food web influences clarity and cyanobacterial blooms to a far smaller degree (Jeppesen et al. 1997; Mehner et al. 2002, 2008). In Table 3, the most relevant measures



#	Cat	Primary target	Measure	Appl	Applicability										
				Depth	ų	Size		Cost		Speed	Ŧ	Risk		Support	ort
				Sh	D	Sm	Г	Lw	Н	SI	F	Lw	Н	Ng	Р
1	FW	Fish	Harvesting zooplanktivores	ХХ	х	ХХХ		х	x		ХХ			х	
7	FW	Fish	Stocking piscivores	ХХ	x	ххх	x	ХХ		ХХ				x	
б	FW	Fish	Enhancing migration	x	x	x	x		X	х		x	X		
4	FW	Mussel	Stocking	хх	хх	ххх	ХХ	x	X		x	хх	X	х	
5	FW	Macrophyte	Protecting	хх	x	хх			X			x	ХХ		
9	FW	Macrophyte	Seeding	ХХ		хх						х			
٢	FW	Macrophyte	Stocking	ХХ		хх			x		x	х			
6	Ш	Fish, macrophyte: light	Compartmentalizing	ХХ		хх	x	Х	ХХ		ХХ	ХХ		х	
6	НМ	Macrophyte: light	Fetch reduction	хх		ххх	x	x	Х	Х	х	x	Х		
10	НМ	Mussel	Substrate enhancement	ххх	ХХХ	ххх	ХХ	ххх		Х		хх	Х		
11	НМ	Mussel	Excavation	хх		хх			ХХ	Х			ХХ		
12	НМ	Macrophyte: light	Drawdown permanent	ХХ		хх	x	ХХ	ХХ	ХХ		х	x	х	
13	НМ	Macrophyte: light	Drawdown temporary	ХХ		ХХ	х	ХХ	ХХ	ХХ		Х	х		
14	НМ	Macrophyte: substrate	Capping	хх		ХХ	х		ХХ	Х	х	x	х		
15	НМ	Macrophyte: substrate	Dredging	хх		ХХ			ХХХ	Х	х	x	х		
16	Nu	Anglers	Feeding discouragement			ХХ		ХХХ		ХХ			ХХ	х	
17	Nu	Bottom sediment	Periodic desiccation	хх		x	х	x							
18	Nu	Bottom sediment	Active capping	x	х	ХХ	х		ХХ		х	x	х	х	
19	Nu	Bottom sediment	Passive capping	x	x	хх	x		ХХ		x	x	x		
20	Nu	Bottom sediment	Removal	хх		ХХ			ХХХ	Х	х		Х		
21	Nu	Bottom sediment/groundwater	Hypolimnetic withdrawal		ХХ	x	ХХ	Х	х		ХХ	ХХ			
22	Nu	Drainage	Manure management						х	ХХХ		Х	ХХ	х	
23	Nu	Drainage	P removal					x	ХХ		ХХ	x			
24	Nu	Drainage	Adjustable drainage					х	ХХ		хх		x		
25	Nu	Drainage	Diversion					x	ХХХ		ХХ	x			
26	Nu	Drainage	Recirculation					Х	ХХ		ХХ	Х			
27	Nu	Groundwater	Active capping	X	x	ХХ	x		ХХХ		x	х	ХХ	х	
28	Nu	Groundwater	Groundwater controlled surface water level management	x	хх	хх	×	×	ХХ	x		x	хх	x	
29	Nu	Groundwater	Groundwater management	x	ХХ			XX	x	x	x	х	x	x	

Table 3 Summary of preventive measures, with indication of applicability

#	Cat	Primary target	Measure	Applicability	bility									
				Depth		Size		Cost		Speed		Risk		Support
				Sh	D	Sm	L	Lw	Н	SI	F	Lw	Н	Ng P
30	Nu	Groundwater	Permeability reduction (seepage)	Х		x	x	x	ХХХ	x	x	х	хх	
31	Nu	Inflow water	P removal						ХХ		ХХ	ХХХ		
32	Nu	Inflow water	Dilution (of lake)	XX		хх		ХХ	x		хх	x	x	
33	Nu	Inflow water	Disconnecting/diversion			ХХ		x	x		ХХ	x		
34	Nu	Inflow water	Permeability reduction (infiltration)	x		x	×	x	ХХ	x	x	x	x	
35	Nu	Inflow water	Water level management	xx	x	хх	x	хх	x	ХХ		x	x	x
36	Nu	Macrophytes	Maintenance	XX		хх	x	х	x	x		x		
37	Nu	Sewer (overflow)	Diversion					x	ХХХ		хх	хх		
38	Nu	Sewer (overflow)	Increasing capacity						ХХ		ХХ	ХХ		
39	Nu	Sewer (WWTP)	Diversion					x	ХХХ		ХХ	ХХ		
40	Nu	Sewer (WWTP)	Upgrading efficiency						ХХХ		хх	хх		
41	Nu	Stormwater	P removal					x	ХХ		хх	ХХ		
42	Nu	Stormwater	Correcting faulty connections					х	ХХ	x	хх	хх	x	
43	Nu	Stormwater	Sediment removal					х			хх	x	x	
44	Nu	Stormwater	Compartmentalizing/diversion					хх	ХХХ		хх	хх		
45	Nu	Stormwater	Increasing capacity						ХХ		хх	хх		
46	Nu	Stormwater	Prioritizing discharge locations					х	x		хх	хх		
47	Nu	Waterfowls	Discourage settlement			ХХ		xx		x	x		x	x
Cate risk, LSA inhe	gory: F1 Ng neg: "Costs rent risk	Category: <i>FW</i> food web, <i>HM</i> hydromorphology/ risk, <i>Ng</i> negative, <i>P</i> positive. An "x" represents LSA. "Costs" are the estimated relative costs p inherent risks of failure, unwanted side effects,	Category: FW food web, HM hydromorphology/hydrology, Nu nutrients. Applicability: Sh shallow, D deep, Sm small, L large, Lw low, H high, Sl slow, F fast, LR low risk, H high risk, Ng negative, P positive. An "x" represents "true," with a maximum of three. If a category scores "x" on both sides, it indicates a range. The scores postulate an adequate LSA. "Costs" are the estimated relative costs per square meter. Under "Speed," is indicated how fast an implemented measure will have the desired effect. Under "Risk," the inherent risks of failure, unwanted side effects, and irreversibility are combined. Under "Support," stakeholders' support or lack thereof is indicated.	<i>h</i> shallow category s cated how r "Suppor	, D deer scores " / fast an t," stak	x" on b implen	all, L l ^E oth side rented 1 suppo	urge, <i>Lw</i> ss, it ind neasure ort or lao	low, <i>H</i> icates a will ha ck there	high, <i>Sl</i> range. ⁷ ve the d of is in	slow, <i>F</i> The sco lesired dicated	⁷ fast, <i>Ll</i> res post effect. U	R low ri ulate ai Jnder "	sk, <i>H</i> high 1 adequate Risk," the

D Springer

Table 3 continued

are presented with relative and partly subjective scores on several items that are relevant to lake management.

Nutrients

A set of measures (see supplementary Figure) can be selected on the basis of the calculated P budgets (see "Quantification of P loading" section). The total number of possible nutrient measures is far too extensive to describe, because almost any nutrient source has multiple optional measures with a wide range of varieties (see Fig. 4).

Some generic measures are applicable at several sources of different origin; for example, diversion can be used for drainage, sewer, stormwater runoff, and inflow water. The measure can have decisive effects, since it can divert 100 % of the sources and also reduces nitrogen loading. In urban areas, however, diversion might not be feasible since it is very expensive to reconstruct infrastructure. A complicating factor is that this method may impair other waterbodies. Moreover, introducing compensating water (thus nutrient) sources may be necessary.

Phosphate removal techniques for inflowing waters are common practice and can be used for (agricultural) drainage, wastewater treatment plant (WWTP) effluent, stormwater, and inflow water. Lamella settlers are typically deployed for stormwater, with a P removal of 0.3 (Langeveld et al. 2012). A majority of chemical P removal is based on communal wastewater treatment plant techniques with metal salts (mainly iron, alum). Removal efficiencies can be as high as >0.9 (Klapper 2003). In this process, chemical sludge is produced with low P recycling options. More high-end options are continuous backwash filters. Surface flow systems like sewage farms, mash zones, wetlands, vegetated buffer strips, and sedimentation ponds are easy to maintain and have little chance of hydraulic failure. They might have some P removal properties, but might in worst cases also act as P sources (Sheppard et al. 2006; Ballantine and Tanner 2010). Vymazal (2011) reviewed various approaches of constructed wetlands and concluded that wetlands are usually not designed for P removal. Langeveld et al. (2012) reviewed subsurface flow systems like sand and soil filters and found removal efficiency of 0.4-0.8. Ballantine and Tanner (2010) reviewed the upgrading of substrate (by amendments) and filter materials for wetlands. This can drastically increase P removal and is an important improvement in lake measures. Grain size distribution, pH, specific surface area, and the availability of Al, Fe, and Ca ions are important aspects (Ballantine and Tanner 2010; Buda et al. 2012; Stoner et al. 2012). These soil passage techniques with P sorbing qualities are not only for treatment of inflow water and stormwater through constructed wetlands: Basically, the same materials and techniques can be used for runoff and drainage water in permeable buffer strips or enveloped drain structures (Buda et al. 2012). Enriched and suitable substrates, large contact areas, and ample contact time further increase P removal, but hydraulic resistance and filter clogging might endanger throughput. This makes size, design, and management crucial for P removal efficiency. Such efficiencies might vary from 0.3 up to >0.9 (Sheppard et al. 2006; Ballantine and Tanner 2010; Groenenberg et al. 2013; Penn et al. 2014). Provided there is ample hydraulic head, especially for subsurface flow or drains, the sorbing beds can be implemented below the surface in wetlands and drains without additional hardware, fully integrating into the natural surroundings. If designed well, the filter contents might have to be replaced only once every decade (Groenenberg et al. 2013). Depending on the design and infiltrating water quality, a pump and a backwash system might be essential.

From a sustainability perspective, natural local minerals as well as residual products (iron sludge or iron coated sand) from drinking water treatment plants (Chardon et al. 2012; Groenenberg et al. 2013), or by-products of power or steel production (steel slag) (Stoner et al. 2012; Penn et al. 2014), can be used without sacrificing removal efficiency. Developments in the use of by-products are reviewed by Buda et al. (2012) and Stoner et al. (2012). But it is difficult to redeem the removed phosphorus to complete the circle. This might need other biological removal techniques to be explored for surface water management.

In phosphate removal techniques for restraining the internal loading, three leading principles can be distinguished: removal, passive capping, and active capping. Such activities have in common that they might impose a decisive impact on the benthos and biochemistry of the sediment.

In small- or moderate-sized shallow lakes, the removal (dredging) of enriched lake sediment is feasible, albeit costly (Xu et al. 2012; Bormans et al.

2015). Dredging will remove the benthic biota including (propagules of) macrophytes (Cooke et al. 2005). It might expose viable seed banks (de Winton et al. 2000; Hilt et al. 2006), expose toxic layers (Cooke et al. 2005), or change the active chemical composition (Fe, P, S) (Geurts et al. 2008). Thus, dredging might reduce or increase, for example, the population and diversity of macrophytes, denitrification, and sediment nutrient release. Bormans et al. (2015) reviewed the applicability of dredging.

Passive capping confines the reactive bottom sediment by means of a physical boundary. This measure will only have lasting effects if external nutrient loading toward the lake is low (see "Other P sources" section). In the case of soft sediments, the capping material may sink into the enriched bottom material, frustrating the goal of decreasing the P release from the sediment. Passive capping can be done by, for example, spraying soil-like sand, gravel, or clay (Xu et al. 2012).

Active capping by the chemical fixation of phosphates is a common approach. It can be combined with passive capping to create a chemical boundary for inflowing seepage water or to ensure the confinement of the capping agent. Active capping can create an active phosphorus sink, removing some external loading as well. Most P adsorbents with substantial uptake capacity are generally enriched in calcium, iron, alum, and/or lanthanum (Douglas et al. 2016). In shallow lakes with an aerobic bottom sediment, iron is commonly used as a P capping agent due to its low cost. In deep lakes, iron is less favorable due to release mechanisms at low oxygen concentrations (see "Quantification of P loading" section). If ample iron is already available, artificial oxygenation can be a way to increase the redox potential and thus the binding capacity of iron (Conley 2012; Stigebrandt and Kalén 2013; Stigebrandt et al. 2014; Gerling et al. 2014). Bormans et al. (2015) reviewed the applicability of hypolimnetic oxygenation. Alum (salts, zeolites), calcite (+nitrate), PhoslockTM (lanthanumenriched bentonite clay), and modified zeolite are most commonly used (Spears et al. 2013; Yang et al. 2014; Zamparas and Zacharias 2014). Important issues are the choice of appropriate P adsorptive, dose, and the longevity of an application (Zamparas and Zacharias 2014). Longevity might be impaired by low doses (Cooke et al. 2005; Jensen et al. 2015), chemical aging (Søndergaard et al. 2007; de Vicente et al. 2008), or physical redistribution in lake sediment. A single big dose might be less effective than smaller doses due to aging of the active compound (de Vicente et al. 2008; Jensen et al. 2015). Douglas et al. (2016) reviewed solid-phase phosphorus adsorbents, categorized in: naturally occurring minerals, soils, suspended particles or earth materials; natural or synthetically produced materials; modified clay mineral or soils; and mining, mineral processing, and industrial by-products. Spears et al. (2013) used six industrial waste products and concluded that some of them have P sorption properties similar to those of products that are commercially available. Xu et al. (2012) used local soil, being rich in iron and alum, to create a 5-10 cm capping of lake sediment. Sediment P release was halved after 18 months.

An indirect measure to mitigate internal loading or groundwater inflow is hypolimnetic withdrawal of anoxic water from lakes and reservoirs. This is a proven method to reduce P, metals that are undesirable in drinking water supplies (e.g., manganese), ammonia, and hydrogen sulfide (Klapper 2003; Cooke et al. 2005). A suction pipe along the lake bottom transports the water elsewhere, preferably to a waterbody with a lower water level so it can be used as a siphon. An important requirement is that the amount of the discharge is limited, to avoid disturbing the stratification and transporting nutrient rich water to the epilimnion, which might promote cyanobacterial blooms (Cooke et al. 2005; Cahşkan and Elçi 2009; Dunalska et al. 2014). Bormans et al. (2015) reviewed the applicability of hypolimnetic withdrawal.

In sand and gravel pits directly connected to an unconfined aquifer, water level management in symbiosis with natural groundwater level fluctuations will reduce groundwater–surface water exchanges. In artificially managed lakes, adaptive water level management based on hydrological forecasts can minimize the need for inflow water (see also "Hydromorphology" section).

Increasing storage is an option that reduces the inflow of water and nutrient sources. Measures focused on detaining and smoothing out the typical peak flows of, for example, stormwater decreases lake nutrient loadings. They also reduce the spilling of a valuable fresh water flow, which might have to be replenished in periods with less water surplus. Management can be focused on a multiple use of space to contain these stormwaters. Examples are adjustable drains, surface or subsurface stormwater basins, and green infrastructures like permeable pavements, green roofs, and rainwater gardens. In some options, also P concentrations are reduced. The smoothening of high flow rates might add to the P removal efficiencies. Although some of these green infrastructural developments are well on their way, there certainly seems to be room to improve innovation.

Hydromorphology

Hydromorphological adjustments (see Fig. 4) create the preconditions required to increase the acceptable nutrient loading thresholds (see "Assessment of P loading" section). Smaller shallow lakes generally withstand a higher nutrient loading and are clearer than larger lakes (see "Assessment of P loading" section) due to relatively low fish abundances and reduced wind fetch (van Geest et al. 2003; Søndergaard et al. 2005b; Scheffer and van Nes 2007). Optimal ecological resiliency seems to occur in smaller lakes with varying depth profiles. Furthermore, as mentioned in "Assessment of P loading" section larger and deeper lakes have a higher scum accumulating potential.

The reduction in lake size by compartmentalizing increases the acceptable nutrient loading. An additional benefit can be that dominant nutrient sources might be diverted. The reduction in wind fetch will reduce resuspension, which increases light availability at the lake sediment, favoring macrophytes. Compared to compartmentalizing, wind fetch reduction will be preferable for anglers and recreational use. Measures related to size and fetch will have relevant effects at the lower range of compartment sizes ("Assessment of P loading" section, Table 1). They can be constructed by means of dams (fetch reduction and small compartments) or only, for example, rows of poles (only fetch reduction). Promising results are possible by creating dams or even islands with geotextile constructions to store and reuse lake sediment (Lauwerijssen et al. 2015). The dam or island itself will be the substrate for vegetation. Optimal design and an ample settling period (aided by coagulation of the substrate) might allow for the removal of the construction plastics from the lake in due time.

Substrate enhancement relates to the root anchorage of macrophytes and grazing enhancement by freshwater mussels. Soft sediments (as a relay from eutrophic conditions) make macrophytes more susceptible to drag forces created by currents and waves (Schutten et al. 2005). To prevent their easy dislodgment, soft sediments can be dredged or capped with, for example, sand. Dredging can be a promising approach, if accompanied with ample upfront research (see "Nutrients" section).

Dreissenid mussels like the zebra mussel (*Dreissena polymorpha*) and the quagga mussel (*Dreissena rostriformis bugensis*) filter seston (mainly phytoplankton), which may drastically improve light conditions for macrophytes. In the dispersion of dreissenids, a suitable substrate can be a decisive

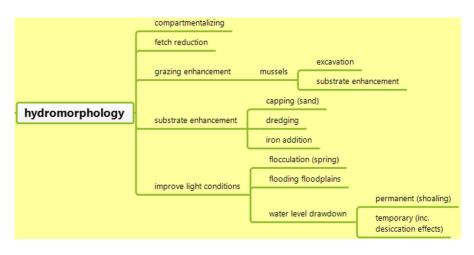


Fig. 4 Overview of hydromorphological measures

factor (Burlakova et al. 2006). For instance, sand, rock, clay, wood, macrophytes, and the shells of other bivalves are suitable substrates (Garton et al. 2013). Karatayev et al. (2014) indicated for quagga mussels in North America, typical lake bottom coverages of $1000-10,000 \text{ m}^{-2}$ (2014). Clearance rates can range 50-250 ml h⁻¹ per individual (Horgan and Mills 1997; Ackerman 1999; Diggins 2001). This yields a potential filtration capacity of a $1-60 \text{ m day}^{-1}$ water column per square meter covered with dreissenids. The mussels enhance the benthic-pelagic coupling by providing shelter and substrate for the benthic community (Vanderploeg et al. 2002). In a survey of >65 lakes, the impact of dreissenid mussels was quantified: for example, turbidity (-41 %), chlorophyll a (-47 %), phytoplankton (-58 %), and zooplankton (-51 %), and in the littoral periphyton (171 %), macrophytes (182 %), and zoobenthos (212 %, excluding dreissenids). Mussels also seem to decrease the nutrient concentrations (Higgins and Vander Zanden 2010; Higgins et al. 2011; Johengen et al. 2013), which might be temporary if biomass reaches a steady population (Bootsma and Liao 2013). Zebra mussels excrete relatively more P than N, decreasing the N:P ratio (Arnott and Vanni 1996; Conroy et al. 2005; Wojtal-Frankiewicz and Frankiewicz 2011). The overall mechanism of dreissenid abundance shows that a dense population is able to significantly increase the acceptable loadings of lakes, inducing clear water states (Mayer et al. 2013; Karatayev et al. 2014).

Several mechanisms distinguish cyanobacteria from other seston related to mussel grazing:

- The overwintering strategy of cyanobacteria in lake sediments (see "Shallow versus deep lakes" section), if disrupted by grazing, might result in hampered recolonization from lake bottom sediments.
- The ability of cyanobacterial buoyancy regulation and its diel vertical migration cycle influences the time spent near mussel populations compared to sinking algae species. From model studies based on *Microcystis*, a vertical migration of 5–8 m seems feasible depending on, for example, colony size (Visser et al. 1997; Wallace and Hamilton 1999). Field data show that *Microcystis* and *Anabaena* have not been found at sufficient depth to reach the (nutrient richer) metalimnion depth

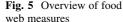
(Bormans et al. 1999). It seems likely that in both shallow lakes and the littoral zones of deep lakes cyanobacteria might have an advantage (staying higher in the water column compared to sinking algae) or a disadvantage (actively migrate themselves toward their predators), depending on factors influencing their buoyancy cycle.

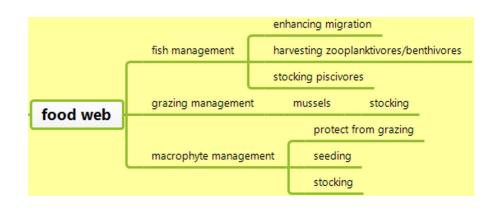
Reduced grazing pressure on Microcystis by selective rejection or excretion of viable cyanobacterial cells (Vanderploeg et al. 2001; Bierman Jr. et al. 2005; Knoll et al. 2008; Fishman et al. 2009; Vanderploeg et al. 2013; Tang et al. 2014) or reduced filtration time induced by toxicity (Vanderploeg et al. 2001, 2009) might favor Microcystis dominance (Vanderploeg et al. 2002; Knoll et al. 2008). However, the digestion of colonies of Microcystis, preferent digestion of single-celled Microcystis (Dionisio Pires et al. 2004, 2005), or mixed results (Vanderploeg et al. 2013; White et al. 2011; Raikow et al. 2004) have also been found. The filamentous genera Aphanizomenon (Horgan and Mills 1997), Anabaena (Horgan and Mills 1997; Knoll et al. 2008; Tang et al. 2014), and Planktothrix (Dionisio Pires et al. 2005) can be digested and assimilated.

The impact of mussel grazing on different cyanobacteria is not fully understood. It seems fair to assume that most cyanobacterial genera are effectively assimilated. But especially large-sized *Microcystis* colonies seem to be avoided. If that is the case, this implies that mussel grazing is more effective at preventing cyanobacterial blooms under nitrogen-limiting circumstances. N-limiting conditions will prevent non-N-fixing genera like *Microcystis* from blooming, and the N-fixing genera will be assimilated by the mussel population.

To expand an existing dreissenid population, the most effective depths based on the migration of cyanobacteria are from 8 m up. But locations shallower than 2.5–3.5 m depth largely increase possible predation by waterfowl (van Nes et al. 2008). If the substrate is removable, a periodic harvesting of mussels might compensate for nutrient loading.

To improve light conditions, the flooding of floodplains might add large shallow areas, effectively increasing lake size and sharply decreasing the average depth. It has been shown in Lake Sakadaš that even with elevated organic matter and nutrient





concentrations that accompany the high floodplain levels, macrophytes rapidly became dominant and phytoplankton biomass remained low (Mihaljević et al. 2010). Although in this case a Secchi depth did not change compared to regular years, it did show a vast and fast influence of water level management on the ecological state of a lake.

Shoaling or lake level drawdown to increase light at the lake bottom is expected to have the highest efficacy in the 1–2 m range (Janse et al. 2008). A twofold drawdown of up to 1.5 m in Lake Tämnaren had a tremendous effect on clarity and macrophytes. After a level increase in 0.3 m, the lake became turbid again with a macrophyte coverage collapsing from 80 to 14 % (Scheffer 2004). A variation on this leading principle is a temporary water level drawdown in spring to enhance light availability (Coops and Hosper 2002; van Geest et al. 2005). A drawdown of 0.3–0.6 m might suffice to foster results (Hilt et al. 2006). Because of different tolerances of temporary desiccation, the temporary drawdowns will also have effects on species composition (van Geest et al. 2005).

Food web

Direct intervention in the food web (see Fig. 5) can have a direct and decisive impact on aquatic biota. Such measures should be able to swing a lake ecosystem from an instable to a stable clear state, provided the nutrient status allows this shift. If successful, food web measures speed up the transition to a clear state and can also be of high efficiency. If only temporarily successful, food web intervention can be considered as a control measure, rather than a preventive measure. Measures consist here of direct intervention on fish, macrophytes, or freshwater mussels, by means of stocking, seeding, or removing species.

If the aquatic ecosystem (especially nutrient loading) is not ready to swing to a clear state, fish management (commonly known as biomanipulation) has proved to be only a temporary measure (Søndergaard et al. 2008; Vašek et al. 2013). After nutrient reduction, Jeppesen et al. (2005) found a natural response of fish community structure and biomass within 10 years. The stocking of piscivorous fish or removal of zooplanktivores and benthivores can greatly reduce turbidity and the destruction of submerged macrophytes, generating immediate results (Angeler et al. 2003; Hilt et al. 2006; Genkai-Kato et al. 2012; Bakker et al. 2013; Pot and ter Heerdt 2014). At least 75 % of the fish remnants of the turbid state should be reduced to obtain clear waters (Meijer 2000). Fish stock reduction to, and maintenance at, $<50 \text{ kg ha}^{-1}$ should generate a successful result (Gulati and van Donk 2002). Reducing solely the carp population from 300 to 40 kg ha^{-1} has been found to have a marginal effect (Bajer and Sorensen 2015). The stocking of piscivores can be done at any lake size at a relatively low cost, but the removal of fish leads to faster results, and although it is more costly, it has a high efficacy (Meijer 2000). Effects were significant over 6-10 years in 36 Danish lakes (Søndergaard et al. 2008) and >8 years in Dutch eutrophic lakes (Meijer 2000). Data from over 70 biomanipulated lakes indicate a return to a turbid state within 10 years in most cases (Søndergaard et al. 2007), emphasizing that an adequate nutrient status is a precondition to achieve a clear lake.

Macrophytes might respond within a few years after restoring the fish community structure (Pot and ter Heerdt 2014). But according to Bakker et al.

(2013), macrophyte recolonization without food web management might take 20–40 years. The recolonization rate will depend on, for example, turbidity, grazing, fish, and viable propagules. Propagules can survive for 20 years or longer (de Winton et al. 2000; Hilt et al. 2006). Active macrophyte cultivation by stocking or seeding can give instant results in lake restoration, mainly by reducing sediment phosphorus release (Søndergaard et al. 2001; Hilt et al. 2006).

Introducing invasive allochthonous freshwater dreissenid mussels from mussel farms might lead to a switch to a clear state (see "Hydromorphology" section). One of the adverse side effects might be that the switch enhances exploding macrophyte abundances with little species diversity, due to the unaltered nutrient loading (see "Macrophyte development" section). A large mussel population will adapt a fish population structure and might attract diving ducks, and there will be numerous other effects on autochthonous species. In larger lakes, dreissenids can increase the eutrophication in the nearshore area (nearshore shunt hypothesis) (Hecky et al. 2004; Roy et al. 2010; Bocaniov et al. 2014). Especially, quagga mussels are infamous for their 3D expansion, enabling them to clog water transportation pipelines (Chakraborti et al. 2013). Once introduced, it is impossible to eradicate the mussels from a lake ecosystem without drastic (chemical) intervention (Sousa et al. 2014), which makes introducing dreissenids an irreversible measure.

Control measures

Whenever water managers face problems with scums at undesirable locations (e.g., bathing water sites or drinking water intake points), measures leading to fast positive results are desired. The number of measures with a significant negative effect on the growth or accumulation of cyanobacterial biomass can be reduced to a limited set of leading principles: biomass removal, flushing, and mixing (see Fig. 6). Which measure is most suitable depends on the targets that need to be met (see "Ecological targets" section), the problem experienced (toxicity, scum, odor), the genus of cyanobacteria, and the lake characteristics (size, depth, isolated vs. flowing waters, position in relation to prevailing wind direction, etc.). The most relevant control measures and their relative scores are presented in Table 4. Several measures with doubtful effectiveness are reviewed by Lürling et al. (2015).


Compartmentalization

A smaller lake size increases the success rate of applied actions, simply because in smaller compartments control measures are easier to manage. Compartmentalizing within larger waterbodies can be realized with dams (see "Preventive measures" section) or, when rapid or temporary action is required, with oil slick booms with chain-weighted sleeves down to the lake bottom. Combining a controlling measure within a compartment can prove to be optimal especially for bathing or recreational waters.

Biomass removal

Chemical removal Water managers and stakeholders are in general reluctant to use chemical control, because of the negative effects such substances may have on the overall aquatic ecology. In general, algaecides should only be used when cell numbers are low, to avoid excessive release of cyanotoxins or taints following the rupture of the cyanobacterial cells (Jones and Orr 1994; Chorus and Bartram 1999). Matthijs et al. (2016) reviewed applicability of cyanocidal compounds. Many algaecidal and/or cyanocidal compounds are not applicable in lakes due to lack of effectiveness or ecosafety. For example, chlorine (Daly et al. 2007; Zamyadi et al. 2013), potassium permanganate (Li et al. 2014), and ozone (Coral et al. 2013; Zamyadi et al. 2015) are effective in decaying cyanotoxins and the membrane integrity of cyanobacterial cells (Fan et al. 2013). These are not applicable in lakes due to the adverse effects on other aquatic organisms. Their use is mainly restricted to the treatment of process water for drinking water. Copper sulfate and hydrogen peroxide are used as cyanocide in surface water. Their applicability is described below.

Copper sulfate (CuSO₄) has been used for decades to control cyanobacterial blooms. It is both effective and relatively easy to apply (Van Hullebusch et al. 2002; Newcombe et al. 2010). Although cyanobacteria are particularly sensitive, CuSO₄ is a broad spectrum biocide. It can have adverse effects on other biota, for example zooplankton and fish, and tends to



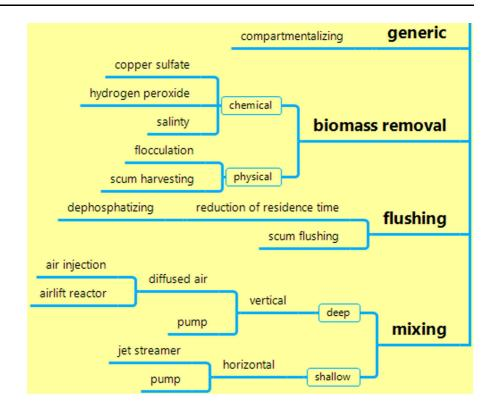


Table 4	Summary of	f control	measures,	with	indication	of	applicability
---------	------------	-----------	-----------	------	------------	----	---------------

#	Measure	Cat	App	licability								
			Gen	us	Dept	h	Size		Costs		Risk	
			Sc	nSc	Sh	D	Sm	L	Lw	Н	Lw	Н
1	Copper sulfate	BR	x	x	x	x	x	х	х			x
2	Hydrogen peroxide	BR		х	х	х	х	х	х		х	
3	Flocculation	BR	х	х		х	х	х	х	х	х	х
4	Scum harvesting	BR	х		х	х	х		х		х	х
4	Reduction in residence time (+P removal)	Fl	х	х	х		х		х	х	х	
5	Scum flushing	Fl	х	х	х		х		х		х	х
7	Vertical mixing	Mx	х	х		х		х		х	х	
8	Horizontal mixing	Mx	х		х		х		х		x	x

Category: gen generic, BR biomass removal, Fl flushing, Mx mixing. Applicability: Sc scum forming genera dominate, nSc non-scum forming genera dominate, Sh shallow, D deep, Sm small, L large, Lw low, H high. "Costs" are the estimated relative costs per square meter. Under "Risk," the inherent risks of failure, unwanted side effects, and irreversibility are combined. If options vary, both sides are checked

accumulate in lake bottom sediments (Chorus and Bartram 1999; de Oliveira-Filho et al. 2004; Cooke et al. 2005; Newcombe et al. 2010; Jančula and Maršálek 2011; Fan et al. 2013). Copper is a priority substance in the WFD. Despite these considerations,

copper is still one of the most used algaecides (Matthijs et al. 2016).

Hydrogen peroxide (H_2O_2) is a potent algaecide and herbicide in general, but particularly selective for cyanobacteria (Barroin and Feuillade 1986; Drábková et al. 2007b; Matthijs et al. 2012; Weenink et al. 2015). H₂O₂ reduced Anabaena sp. and Microcystis sp. at H_2O_2 doses of 10 and 1.7 mg l⁻¹, respectively (Kay et al. 1982a), and destroyed Planktothrix rubescens at 1.7 mg 1^{-1} within a few hours (Barroin and Feuillade 1986). At 2 mg 1^{-1} , *Planktothrix agardhii* was effectively and selectively targeted (Matthijs et al. 2012). Aphanizomenon flos-aquae inhibits nitrogen fixation at 0.9–3.4 mg l^{-1} (EC₅₀, 22 h) (Peterson et al. 1995). Lakes dominated by Microcystis aeruginosa, Aphanizomenon, and Dolichospermum (formerly called Anabaena) have been successfully treated with the hydrogen peroxide applied at 2.3–5 mg l^{-1} (Matthijs et al. 2016). In laboratory assays, 1 and 2 mg l^{-1} H₂O₂ imposed mild effects on Microcystis aeruginosa, while 4 and 8 mg l^{-1} H₂O₂ reduced photosynthetic efficiency to virtually zero (Lürling et al. 2014).

In general, zooplankton seem sensitive if exposed for longer than 24 h in the range of 4–10 mg l^{-1} (Kay et al. 1982a; Schmidt et al. 2006). Some mollusks (Physa sp., Dreissena polymorpha) are damaged at concentrations of 10 mg l^{-1} and above (Kay et al. 1982a; Martin et al. 1993; Schmidt et al. 2006). To avoid damaging or killing nontarget species, end concentrations should be limited to 2.5 mg l^{-1} (Matthijs et al. 2012), or 5 mg l^{-1} if decay rates in the lake water are high (Weenink et al. 2015). Decay rates increase with algae biomass, metal concentrations, and irradiance (Drábková et al. 2007a). Toxicity to the aquatic biota is positively related to temperature (Gannon and Gannon 1975) and irradiance (Kay et al. 1982b, 1984; Drábková et al. 2007a). One of the major advantages of hydrogen peroxide is the absence of harmful remnants in the environment, since H_2O_2 decays in water and oxygen in a few hours or days (Quimby 1981; Drábková et al. 2007a; Matthijs et al. 2012; Weenink et al. 2015) and the cyanotoxin microcystin within several days (Matthijs et al. 2012).

Increasing salinity can block freshwater cyanobacterial blooms. *Aphanizomenon* reduces its growth rate to 30 % at 7 g l⁻¹ (Teubner et al. 1999). *Microcystis* might bloom up to 12.5–14 g l⁻¹ (Verspagen et al. 2006a; Tonk et al. 2007) or 25 g l⁻¹ (Robson and Hamilton 2003). *Anabaena* reduces its growth rate to 30 % at 9 or 15 g l⁻¹ (Singh and Kshatriya 2002). Here this option is not explored; increasing up to these ranges will have direct and drastic effects on all aquatic biota, may induce increased sediment phosphorus release (Barker et al. 2008), and may introduce marine noxious species such as *Nodularia* (Rakko and Seppälä 2014).

Physical removal One of the successful traits of several genera of cyanobacteria is their ability to regulate their buoyancy, reducing their sedimentation loss rate. Cyanobacteria can form a dense scum (Kardinaal 2007) if the weather circumstances are favorable (e.g., low turbulence). In the case of scums, wind-driven accumulation near shorelines can pose a health threat due to extremely high cyanobacterial and cyanotoxin concentrations. The scum can be removed by superficial skimming (vacuum cleaning). Large lakes might generate a prolonged transport of biomass toward the shores. This makes the method efficient only in smaller waterbodies (e.g., urban ponds) or sites that are compartmentalized. The efficacy depends on the density of the scum layer. In the case of dense layers, the biomass yield can be high. The potential high toxicity reduces the options to dispose of the biomass. It might be processed in a communal wastewater treatment plant, or disposed of in a fermenter.

After dosing a flocculation agent, trapped particles, including cyanobacteria, sink to the sediment. The treatment has stronger effect in deeper lakes, since in shallow lakes the wind-induced mixing may result in the resuspension of the cyanobacterial cells (Van Hullebusch et al. 2002). A side effect might be the removal of zooplankters by flocculation (van Oosterhout and Lürling 2011). The use of clays for the flocculation of Microcystis aeruginosa can be effective, as described by, for example, Pan et al. (2006a) for several clay types, and by Verspagen et al. (2006b) for bentonite and kaolinite. The use of in-lake sediments is suggested by Pan et al. (2006a), Zou et al. (2006), and Pan et al. (2006b). In this way, no allochthonous additives are introduced when controlling cyanobacterial blooms and legal requirements are possibly easier to satisfy. Zou et al. (2006) conclude that modification with biodegradable chitosan can turn local soils into effective Microcystis aeruginosa scavengers, especially in freshwater. In jar tests, Pan et al. found (2006a) a removal efficiency of up to 95 % in 75 min for *Microcystis aeruginosa*, depending on the salinity and chitosan modification of the used sepiolite and kaolinite. In a 32 m² enclosure in Lake Taihu, a removal efficiency of 99 % of chlorophyll a (i.e., from 2000 to 20 $\mu g \ l^{-1})$ and 42 % of dissolved phosphate was obtained with chitosan-modified local soils (Pan et al. 2006b). Salts based on iron [ferric chloride (Fe³⁺), ferrous chloride (Fe²⁺), iron sulfate (Fe³⁺)] or alum [aluminum nitrate, aluminum sulfate, and the polymer polyaluminum chloride (PACl)] are widely used for mostly phosphate precipitation but also for direct algae flocculation (Lelkova et al. 2008; De Julio et al. 2010; Jančula and Maršálek 2011). Lelkova et al. (2008) successfully flocculated Planktothrix agardhii dosing PACl in a fishpond. Sulfate compounds are less suitable due to the possible formation of iron sulfide (FeS), which reduces the phosphate binding capacities of lake sediments (Hansen et al. 2003). Iron compounds are less suitable in deep lakes due to their redox sensitivity (see "Nutrients" section). The side effect of the precipitation of inorganic phosphates besides the flocculation of algae might decrease the needed frequency of repetition compared to just removing algae biomass. To increase overall efficiency, a treatment of salts combined with clay can be used. This enhances the sedimentation properties and minimizes the amount of cyanobacterial biomass that can escape from the flocs. Lürling and Van Oosterhout (2013) demonstrated that the combination of polyaluminum chloride (PACl) with enriched bentonite clay (PhoslockTM) was effective in stripping the water column of dissolved phosphate and floating particles, including cyanobacteria, effectively locking them on the lake bottom. In the above-mentioned case studies, flocculation and sediment capping (see "Nutrients" section) were combined.

Flushing

A bloom of cyanobacteria in ponds, lakes, or reservoirs can be prevented if the residence time of the waterbody can be reduced in relation to the growth rate of the cyanobacterial cells. Based on 15 published maximum growth rates of cyanobacteria [*Microcystis* (6), *Anabaena* (2), *Planktothrix agardhii* (2), *Aphanizomenon flos-aquae* (2), *Cylindrospermopsis raciborskii* (3)], maximum growth rates range from 0.1 to 1.0 day⁻¹ (mean 0.5 day⁻¹) (Lee and Rhee 1999; Wallace et al. 2000; Dokulil and Teubner 2000; Wilson et al. 2006; Imai et al. 2008; Lürling and Tolman 2014). This generates a doubling time ranging from 0.7 to 7 days and implies that to control blooms by flushing, residence times should be reduced to a few

days or weeks. In natural stagnant waters, this is feasible only in smaller lakes and ponds, or after compartmentalization ("Compartmentalization" section). Sufficient flushing water with a low level of cyanobacteria should be available. In Lake Sloterplas (Amsterdam), a watertight 3100 m³ compartment was created with oil slick booms reaching the lake sediment as a temporary (2013-2014) bathing water measure. Water supplied from 10 m depth prevented high concentrations of cyanobacteria from entering the compartment. The hydraulic residence time was 2.3 days. This resulted in fewer bathing water closedowns (extending the bathing time by a few weeks) compared to the situation outside the compartment. A possible side effect of using a compartment is that low concentrations of cyanobacteria entering the compartment might accumulate. Creating an outlet construction that provides a top layer exit from the compartment can reduce this risk (report Waternet 2015).

Mixing

Mixing in the horizontal direction is based on dilution, hence preventing scum formation. In the Netherlands, some more or less successful cases are known in a bathing pond (Zwemlust, Utrecht) and a marina (Lake Braassemermeer, Roelofarendsveen). The applied devices were propellers. In Lake Braassemer, a mixer capable of creating a flow of 750 m³ h⁻¹ kept away cyanobacterial scum up to a distance of around 100 m (unpublished), with the risk of displacing the scum problem elsewhere.

Vertical mixing will distribute the typically buoyant cyanobacterial cells over the entire lake depth. This will limit light availability for cyanobacteria and decrease the sedimentation losses of other phytoplankton, which will in effect decrease cyanobacterial dominance and dilute the remnants of the cyanobacterial population (Visser et al. 1996; Huisman et al. 1999, 2004). Visser et al. (2016) show in a review that vertical mixing is only effective in lakes deeper than a mean of >16 m or a maximum of >30 m for Microcystis, or less for other species (Table 1 of Visser et al. 2016). This implies that is not suitable for small lakes. The deeper the mixing, the more effective it is. Efficacy will also depend on the overall morphology of the lake or reservoir. In the case of an insufficient mixing depth, vertical mixing may even enhance cyanobacterial growth, as more nutrients become available from the hypolimnion. The accompanying enhanced oxygen levels near lake sediments might reduce sediment P release and the release of unwanted metals in drinking water reservoirs. On the other hand, the mixing sharply increases hypolimnetic water temperatures to slightly below regular epilimnetic levels, which is not desirable in drinking water production, and disables a potentially valuable energysaving asset: the use of a lake hypolimnion as a potent cooling agent. Continuous or intermittent mixing should be carried out throughout the growing season of the cyanobacteria (Visser et al. 2016). The construction, maintenance, and energy costs are relatively high. Successful vertical mixing uses 67 kW km⁻² in Lake Nieuwe Meer (Jungo et al. 2001) and 31–63 kW km⁻² in Lake Zegerplas (unpublished).

Selecting measures

Based on the ecological water quality targets ("Ecological targets" section), a quantitative lake assessment ("Lake system analysis" section), and the available preventive and control measures ("Measures" section), the selection must narrow down to optimal measures (phase 3 in Fig. 1). Related to the downstream transport of a poor chemical and biological water quality, in many cases preventive measures (lake restoration) should be preferred over control measures. However, a set of preventive measures can proof to be difficult to optimize due to conflicting or synergetic ecological effects.

If an overall ecological improvement is the main target, a preventive system-altering approach is virtually obligatory, since most control measures hardly influence the food web or nutrient status, and these determine the ecological state. Vertical mixing and flocculation might be the exceptions. Flocculation not only removes cyanobacteria, but can also temporary increase the overall light conditions and remove phosphates. If morphological and design conditions are met, vertical mixing is a proven technique that will reduce cyanobacterial biomass substantially. This will increase macrophyte development, but macrophyte species diversity may remain low due to an unaltered nutrient loading. In drinking water reservoirs, a preventive approach is preferable to ensure few fluctuations in the water quality and a low risk of external pollution. Large catchment areas and high pressure for fast results might make the quest for a preventive approach a serious challenge, invoking the need for control measures. Artificial oxygenation or hypolimnetic withdrawal might be suitable for drinking water reservoirs and have minor negative effects on the drinking water production process. Vertical mixing is effective, although the steep increase in the deep water temperatures might be detrimental for the drinking water industry. The absence of chemical remnants and relatively low costs offer good prospects for the use of hydrogen peroxide.

In waters with other functions—like bathing, recreation, or fishery—or in urban ponds, the targets may vary widely, as will the potential measures. Control measures in those cases might well be more feasible and affordable than preventive measures.

The aspects mentioned in Tables 3 and 4 also generate certain shifts in applicability.

- Depth. In shallow lakes, the number of possible preventive measures is greater than in deep lakes, because typical deep lakes lack significant amounts of littoral area. Vertical mixing and flocculation are typical deep lake measures. In shallow lakes, preventive measures can be considered failures if the switch from a turbid to a clear state is not established. In deep lakes, the chances are that the measures will at least reduce the duration or intensity of the cyanobacterial blooms. Consequently, in deep lakes considering a stepwise approach may be useful to achieve the targets without overacting. Especially in shallow lakes, next to engineering an exhaustive reduction in nutrients, indirect measures (hydromorphological adjustments) and direct measures (food web manipulations) to tip the balance to a clear state should be considered.
- *Size*. If a lake is relatively small (<1 km²), more preventive and control measures are feasible. Smaller shallow lakes have a higher critical loading, which decreases the needed effort of measures. Thus, compartmentalizing increases the amount of options. To directly reduce cyanobacterial blooms and cyanotoxins, flushing to

transport algae is restricted to small lakes (ponds or compartments) or linear waterbodies. Especially in deeper and larger lakes, even if ecological targets are met due to preventive measures, cyanobacterial scums might accumulate in bathing areas, necessitating the need for local control measures as well.

- *Costs.* No rule of thumb is definable, since costs vary widely and they have not been thoroughly examined.
- *Speed.* In most cases, control measures provide instant results upon implementation, whereas it takes years to decades before preventive measures lead to results. Lake sediment P release is a well-recognized factor in slowing down lake restoration. It usually takes longer to implement preventive measures than control measures.
- *Risk.* Although there are ample tools and experi-• ences available, any attempt to regulate aquatic ecology by means of preventive measures has an inherent risk of failure due to uncertainties in quantification and forecasting of ecosystem responses. In prevention, measures based on the diversion of inflows, creating storage, or P removal have the lowest risk of failure, but might need the largest financial budgets, especially in urban areas. The risk of failure seems high concerning internal loading. There are several uncertainties in quantifying the gross and net internal loading. And chemical capping-a common best practice measure-suffers from uncertainties in choice of compound, dose, and longevity. Furthermore, capping or dredging can be destructive to benthic communities. Control measures have fewer uncertainties and might be easier to intensify if results are not satisfactory.
- Support. In general, unknown or in-lake chemical measures like algaecides (control) or active capping (prevention by means of chemicals) receive little support from stakholders. The preventive approach includes reducing or cutting off nutrient sources. This might include isolating a lake from fluvial sources like rivers or canals, thus impairing recreational use or fish migration. Switching a shallow lake to a clear state will permanently decrease the fish stock and increase submerged macrophytes. Related to lake use (e.g., fishery, water-related recreation), such issues can prove to be of major importance, and the wishes of

stakeholders can be more decisive in balancing measures. Upfront clarity in all the ecological and functional targets helps water managers to find optimal, feasible, and fundable measures.

Synthesis

Lake management to prevent harmful cyanobacterial blooms is a tailor-made process, based on functional targets and a detailed assessment of the lake in question, by means of a lake system analysis (LSA). A focus on P in the quantification of nutrient loading and nutrient measures will usually suffice. The nutrient limitation status of both N and P is important in lake assessment, whereas the achievable limiting situation is important for meeting ecological targets. P loading is far more manageable than N loading. P reduction alone can effectively reduce cyanobacterial blooms, while N limitation can largely be compensated for by N₂-fixing cyanobacteria. However, nitrogen loadings might have negative consequences for marine waters downstream, something that should be considered when implementing large-scale measures. Macrophyte species richness and abundance can make nitrogen reduction relevant to the improvement of the ecological status, especially in shallow lakes. If the littoral zone is very small, or cyanobacterial reduction is the only target, the species richness aspect is less important.

Most of the potential nutrient sources can be adequately calculated and then added up to arrive at a lake P budget. The gross and net internal loading might prove to be hard to quantify. The total calculated lake P loadings can be compared with the calculated critical (shallow, mean <3 m) or permissible/excessive (deep, mean >10 m) loadings, which are lake specific. In general, acceptable nutrient loadings are higher for shallow lakes compared to deep lakes.

Preventive measures are aimed at a stable clear water state with low cyanobacterial dominance. To switch from cyanobacterial dominance, a shallow system has to be turned over to a clear state. Limited nutrient loading is a precondition for successful lake restoration; hydromorphological adjustments and food web measures might help to tip the balance from turbid to clear, or to speed up the restoration process. In shallow lakes, all options available in the measures toolbox are valuable. In deep lakes, if reducing cyanobacterial abundance is the only target, hydromorphological adjustments and food web measures are not very useful. P reduction should suffice. Measures concerning P reduction vary widely and many can be considered as proven technologies. Measures to prevent internal loading seem to be the most challenging. Chemical capping of the lake sediment, being a common best practice measure, holds many uncertainties.

Control measures, here including mitigation strategies, are aimed at artificially reducing the negative impacts of cyanobacteria. As opposed to preventive measures, control measures are limited in number. Low-tech options are to accept the algae blooms but clean up the scums, or to disperse the scums/blooms and reduce the nuisances and risks. Feasible and scientifically proven techniques are based on the use of H_2O_2 , flocculation, or vertical mixing.

In both prevention and control, compartmentalizing the waterbody might be opportune. This increases the critical loading for shallow lakes, and for smaller lakes, more feasible measures are available.

Exploring both of these fundamentally different approaches (i.e., prevention and control) increases the ability to select the optimal measures.

Future directions

Whereas ample evaluations of measures are available, there are few evaluations explaining why certain measures are selected and implemented. This paper aims to aid this part of the process. But costs are not incorporated. An overview of investments, economic depreciation, and annual running and maintenance costs can prove to be decisive in selecting.

Sustainability, durability, climate footprint, and the recycling of assets are current and future issues and are also important for lake management. For example, water as a valuable cooling agent, saving freshwater, and redeeming nutrients have only been touched upon, but these environmental issues should be taken into account when selecting measures. A broadened perspective on sustainable water management, materials, and energy may push researchers to discover other balanced sets of measures, with adjusted financial models. Lake sediment P release alone can exceed the total acceptable P loading. There are uncertainties in quantifying the amount of net P released from lake sediment, its ecological effects, and optimal measures to prevent this internal loading.

The quantification of the acceptable loadings in deep lakes is basically founded on a single precondition of a springtime P concentration threshold. This suggests that there is room for improvement in deep lake assessment.

The invasive spread of the quagga mussel in North America and Western Europe raises questions about their effects and how their presence might interfere with the LSA and selection of measures. High densities of mussels may increase water clarity and benthic pelagic coupling, while high nutrient levels and low macrophyte diversity maintain. The net effect of the grazing properties of dreissenids on cyanobacterial population structure, the buoyancy regulation (including diel vertical migration) of different cyanobacteria taxa, and hydraulics has not been fully covered in the literature. Quantification of the carrying capacity of a dreissenid population and the resulting effects on the cyanobacterial population and ecological targets can be further explored.

Author contributions J. M. Stroom wrote the manuscript. W. E. A. Kardinaal co-authored "Control measures" and contributed to the structure and revisions of the manuscript. We thank the reviewers and editors for their valuable comments.

Open Access This article is distributed under the terms of the Creative Commons Attribution 4.0 International License (http:// creativecommons.org/licenses/by/4.0/), which permits unrestricted use, distribution, and reproduction in any medium, provided you give appropriate credit to the original author(s) and the source, provide a link to the Creative Commons license, and indicate if changes were made.

References

- Ackerman JD (1999) Effect of velocity on the filter feeding of dreissenid mussels (*Dreissena polymorpha* and *Dreissena bugensis*): implications for trophic dynamics. Can J Fish Aquat Sci 56:1551–1561. doi:10.1139/f99-079
- Angeler DG, Chow-Fraser P, Hanson MA, Sánchez-Carrillo S, Zimmer KD (2003) Biomanipulation: a useful tool for freshwater wetland mitigation? Freshw Biol 48:2203–2213
- Arnott DL, Vanni MJ (1996) Nitrogen and phosphorus recycling by the zebra mussel (*Dreissena polymorpha*) in the western basin of Lake Erie. Can J Fish Aquat Sci 53:646–659

- Bajer P, Sorensen P (2015) Effects of common carp on phosphorus concentrations, water clarity, and vegetation density: a whole system experiment in a thermally stratified lake. Hydrobiologia 746:303–311. doi:10.1007/s10750-014-1937-y
- Bakker ES, Sarneel JM, Gulati RD, Liu Z, van Donk E (2013) Restoring macrophyte diversity in shallow temperate lakes: biotic versus abiotic constraints. Hydrobiologia 710:23–37. doi:10.1007/s10750-012-1142-9
- Ballantine DJ, Tanner CC (2010) Substrate and filter materials to enhance phosphorus removal in constructed wetlands treating diffuse farm runoff: a review. N Z J Agric Res 53:71–95. doi:10.1080/00288231003685843
- Barker T, Hatton K, O'Connor M, Connor L, Bagnell L, Moss B (2008) Control of ecosystem state in a shallow, brackish lake: implications for the conservation of stonewort communities. Aquat Conserv Mar Freshw Ecosyst 18:221–240. doi:10.1002/aqc.819
- Barroin G, Feuillade M (1986) Hydrogen peroxide as a potential algaecide for oscillatoria rubescens DC. Water Res 20:619–623. doi:10.1016/0043-1354(86)90026-6
- Beklioglu M, Meerfhoff M, Søndergaard M, Jeppesen E (2011) Eutrophication: causes, consequences and control. In: Ansari AA, Singh Gill S, Lanza GR, Rast W (eds) Eutrophication and restoration of shallow lakes from a cold temperate to a warm mediterranean and a (sub)tropical climate. Springer, Dordrecht, pp 91–108
- Benndorf J (1979) A contribution to the phosphorus loading concept. Int Rev Gesamten Hydrobiol Hydrogr 64:177–188. doi:10.1002/iroh.19790640203
- Benndorf J (1990) Conditions for effective biomanipulation; conclusions derived from whole-lake experiments in Europe. Hydrobiologia 200–201:187–203. doi:10.1007/ BF02530339
- Benndorf J (2005) Ecotechnology: basis of a new immission concept in water pollution control. Water Sci Technol 52:17-24
- Bierman VJ Jr, Kaur J, Depinto JV, Feist TJ, Dilks DW (2005) Modeling the role of zebra mussels in the proliferation of blue-green algae in Saginaw Bay, Lake Huron. J Gt Lakes Res 31:32–55. doi:10.1016/S0380-1330(05)70236-7
- Bobbink R, Hornung M, Roelofs JG (1998) The effects of airborne nitrogen pollutants on species diversity in natural and semi-natural European vegetation. J Ecol 86:717–738
- Bocaniov S, Smith RH, Spillman C, Hipsey M, Leon L (2014) The nearshore shunt and the decline of the phytoplankton spring bloom in the Laurentian Great Lakes: insights from a three-dimensional lake model. Hydrobiologia 731:151–172. doi:10.1007/s10750-013-1642-2
- Bootsma HA, Liao Q (2013) Nutrient cycling by dreissenid mussels. In: Nalepa TF, Schloesser DW (eds) Quagga and zebra mussels. CRC Press, Boca Raton, pp 555–574
- Bormans M, Sherman BS, Webster IT (1999) Is buoyancy regulation in cyanobacteria an adaptation to exploit separation of light and nutrients? Mar Freshw Res 50:897–906
- Bormans M, Maršálek B, Jančula D (2015) Controlling internal phosphorus loading in lakes by physical methods to reduce cyanobacterial blooms: a review. Aquat Ecol. doi:10.1007/ s10452-015-9564-x
- Brett MT, Benjamin MM (2007) A review and reassessment of lake phosphorus retention and the nutrient loading concept.

Freshw Biol 53:194–211. doi:10.1111/j.1365-2427.2007. 01862.x

- Brettum P, Andersen T (2005) The use of phytoplankton as indicators of water quality. Norwegian Institute for Water Research, Oslo
- Buda AR, Koopmans GF, Bryant RB, Chardon WJ (2012) Emerging technologies for removing nonpoint phosphorus from surface water and groundwater: introduction. J Environ Qual 41:621–627
- Burger DF, Hamilton DP, Pilditch CA, Gibbs MM (2007) Benthic nutrient fluxes in a eutrophic, polymictic lake. In: Gulati R, Lammens E, De Pauw N, Van Donk E (eds) Shallow lakes in a changing world. Springer, Dordrecht, pp 13–25
- Burks RL, Mulderij G, Gross E, Jones I, Van Donk E, Jacobsen L, Jeppesen E (2006) Center stage: the crucial role of macrophytes in regulating trophic interactions in shallow lake wetlands. Wetlands: functioning, biodiversity conservation, and restoration. Springer, Berlin, pp 37–59
- Burlakova LE, Karatayev AY, Padilla DK (2006) Changes in the distribution and abundance of *Dreissena polymorpha* within lakes through time. Hydrobiologia 571:133–146. doi:10.1007/s10750-006-0234-9
- Burson A, Stomp M, Akil L, Brussaard CPD, Huisman J (2016) Unbalanced reduction of nutrient loads has created an offshore gradient from phosphorus to nitrogen limitation in the North Sea. Limnol Oceanogr 61:869–888. doi:10.1002/ lno.10257
- Çahşkan A, Elçi Ş (2009) Effects of selective withdrawal on hydrodynamics of a stratified reservoir. Water Resour Manag 23:1257–1273. doi:10.1007/s11269-008-9325-x
- Canfield DE, Langeland KA, Linda SB, Haller WT (1985) Relations between water transparency and maximum depth of macrophyte colonization in lakes. J Aquat Plant Manag 23:25–28
- Canfield DE Jr, Phlips E, Duarte CM (1989) Factors influencing the abundance of blue-green algae in Florida lakes. Can J Fish Aquat Sci 46:1232–1237. doi:10.1139/f89-159
- Carmichael WW (1992) Cyanobacteria secondary metabolitesthe cyanotoxins: a review. J Appl Bacteriol 72:445–459
- Carpenter SR, Caraco NF, Correll DL, Howarth RW, Sharpley AN, Smith VH (1998) Nonpoint pollution of surface waters with phosphorus and nitrogen. Ecol Appl 8:559–568. doi:10.2307/2641247
- Chakraborti RK, Madon S, Kaur J, Gabel D (2013) Management and control of dreissenid mussels in water infrastructure facilities of the Southwestern United States. In: Nalepa TF, Schloesser DW (eds) Quagga and zebra mussels. CRC Press, Boca Raton, pp 215–242
- Chardon WJ, Groenenberg JE, Temminghoff EJM, Koopmans GF (2012) Use of reactive materials to bind phosphorus. J Environ Qual 41:636–646. doi:10.2134/jeq2011.0055
- Chorus I (2012) Current approaches to Cyanotoxin risk assessment, risk management and regulations in different countries. Umwelt Bundes Amt (UBA)
- Chorus I, Bartram J (1999) Toxic cyanobacteria in water: a guide to their public health consequences, monitoring, and management. E&FN Spon, London
- Codd GA, Lindsy J, Young FM, Morisson LF, Metcalf JS (2005) Harmful cyanobacteria; from mass mortalities to

management measures. In: Huisman J, Matthijs HCP, Visser PM (eds) Harmful cyanobacteria. Springer, Berlin, pp 1–23

- Conley DJ (2012) Ecology: save the Baltic Sea. Nature 486:463–464. doi:10.1038/486463a
- Conley DJ, Paerl HW, Howarth RW, Boesch DF, Seitzinger SP, Havens KE, Lancelot C, Likens GE et al (2009) Controlling eutrophication: nitrogen and phosphorus. Science 323:1014–1015
- Conroy JD, Edwards WJ, Pontius RA, Kane DD, Zhang H, Shea JF, Richey JN, Culver DA (2005) Soluble nitrogen and phosphorus excretion of exotic freshwater mussels (*Dreissena* spp.): potential impacts for nutrient remineralisation in western Lake Erie. Freshw Biol 50:1146–1162. doi:10.1111/j.1365-2427.2005.01392.x
- Cooke GD, Welch EB, Peterson S, Nichols SA (2005) Restoration and management of lakes and reservoirs, 3rd edn. Taylor & Francis, Boca Raton
- Coops H, Hosper SH (2002) Water-level management as a tool for the restoration of shallow lakes in the Netherlands. Lake Reserv Manag 18:293–298. doi:10.1080/ 07438140209353935
- Coral LA, Zamyadi A, Barbeau B, Bassetti FJ, Lapolli FR, Prévost M (2013) Oxidation of *Microcystis aeruginosa* and *Anabaena flos-aquae* by ozone: impacts on cell integrity and chlorination by-product formation. Water Res 47:2983–2994. doi:10.1016/j.watres.2013.03.012
- Cornish BJP, Lawton LA, Robertson PK (2000) Hydrogen peroxide enhanced photocatalytic oxidation of microcystin-LR using titanium dioxide. Appl Catal B Environ 25:59–67. doi:10.1016/S0926-3373(99)00121-6
- Dahlgren S, Kautsky L (2004) Can different vegetative states in shallow coastal bays of the Baltic Sea be linked to internal nutrient levels and external nutrient load? Hydrobiologia 514:249–258. doi:10.1023/B:hydr.0000018223.26997.b0
- Daly RI, Ho L, Brookes JD (2007) Effect of chlorination on *Microcystis aeruginosa* cell integrity and subsequent microcystin release and degradation. Environ Sci Technol 41:4447–4453. doi:10.1021/es070318s
- De Julio M, Fioravante DA, De Julio TS, Oroski FI, Graham NJD (2010) A methodology for optimising the removal of cyanobacteria cells from a brazilian eutrophic water. Braz J Chem Eng 27:113–126. doi:10.1590/S0104-66322010000100010
- de Oliveira-Filho EC, Lopes RM, Paumgartten FJR (2004) Comparative study on the susceptibility of freshwater species to copper-based pesticides. Chemosphere 56:369–374. doi:10.1016/j.chemosphere.2004.04.026
- de Vicente I, Huang P, Andersen FØ, Jensen HS (2008) Phosphate adsorption by fresh and aged aluminum hydroxide. Consequences for lake restoration. Environ Sci Technol 42:6650–6655. doi:10.1021/es800503s
- de Winton MD, Clayton JS, Champion PD (2000) Seedling emergence from seed banks of 15 New Zealand lakes with contrasting vegetation histories. Aquat Bot 66:181–194. doi:10.1016/S0304-3770(99)00074-1
- Diggins TP (2001) A seasonal comparison of suspended sediment filtration by Quagga (*Dreissena bugensis*) and zebra (*D. polymorpha*) mussels. J Gt Lakes Res 27:457–466

- Dillon PJ (1975) The phosphorus budget of Cameron Lake, Ontario: the importance of flushing rate to the degree of eutrophy of lakes. Limnol Ocean 20:28–39
- Dionisio Pires LM, Jonker RR, Van Donk E, Laanbroek HJ (2004) Selective grazing by adults and larvae of the zebra mussel (*Dreissena polymorpha*): application of flow cytometry to natural seston. Freshw Biol 49:116–126. doi:10.1046/j.1365-2426.2003.01173.x
- Dionisio Pires LM, Bontes BM, Van Donk E, Ibelings BW (2005) Grazing on colonial and filamentous, toxic and nontoxic cyanobacteria by the zebra mussel *Dreissena polymorpha*. J Plankton Res 27:331–339. doi:10.1093/plankt/ fbi008
- Dokulil M, Teubner K (2000) Cyanobacterial dominance in lakes. Hydrobiologia 438:1–12. doi:10.1023/A: 1004155810302
- Dokulil M, Donabaum K, Pall K (2011) Successful restoration of a shallow lake: a case study based on bistable theory. In: Ansari AA, Singh Gill S, Lanza GR, Rast W (eds) Eutrophication: causes, consequences and control. Springer, Dordrecht, pp 285–294
- Douglas GB, Hamilton DP, Robb MS, Pan G, Spears BM, Lurling M (2016) Guiding principles for the development and application of solid-phase phosphorus adsorbents for freshwater ecosystems. Aquat Ecol. doi:10.1007/s10452-016-9575-2
- Downing JA, McCauley E (1992) The nitrogen: phosphorus relationship in lakes. Limnol Oceanogr 37:936–945. doi:10.4319/lo.1992.37.5.0936
- Downing JA, Watson SB, McCauley E (2001) Predicting cyanobacteria dominance in lakes. Can J Fish Aquat Sci 58:1905–1908. doi:10.1139/f01-143
- Drábková M, Admiraal W, Maršálek B (2007a) Combined exposure to hydrogen peroxide and light—selective effects on cyanobacteria, green algae, and diatoms. Environ Sci Technol 41:309–314. doi:10.1021/es060746i
- Drábková M, Matthijs HCP, Admiraal W, Maršálek B (2007b) Selective effects of H₂O₂ on cyanobacterial photosynthesis. Photosythetica 45:363–369
- Du J (2004) Drinking Water Health Advisory for Manganese. U.S. Environmental Protection Agency; Office of Water, Washington, DC
- Duarte CM, Agustí S, Canfield DE Jr (1992) Patterns in phytoplankton community structure in Florida lakes. Limnol Oceanogr 37:155–161. doi:10.4319/lo.1992.37.1.0155
- Dunalska JA, Staehr PA, Jaworska B, Górniak D, Gomułka P (2014) Ecosystem metabolism in a lake restored by hypolimnetic withdrawal. Ecol Eng 73:616–623. doi:10. 1016/j.ecoleng.2014.09.048
- Elser JJ, Peace AL, Kyle M, Wojewodzic M, McCrackin ML, Andersen T, Hessen DO (2010) Atmospheric nitrogen deposition is associated with elevated phosphorus limitation of lake zooplankton. Ecol Lett 13:1256–1261. doi:10. 1111/j.1461-0248.2010.01519.x
- Faassen EJ, Harkema L, Begeman L, Lürling M (2012) First report of (homo)anatoxin-a and dog neurotoxicosis after ingestion of benthic cyanobacteria in the Netherlands. Toxicon 60:378–384. doi:10.1016/j.toxicon.2012.04.335
- Fan J, Ho L, Hobson P, Brookes J (2013) Evaluating the effectiveness of copper sulphate, chlorine, potassium

permanganate, hydrogen peroxide and ozone on cyanobacterial cell integrity. Water Res 47:5153–5164. doi:10.1016/j.watres.2013.05.057

- Ferber LR, Levine SN, Lini A, Livingston GP (2004) Do cyanobacteria dominate in eutrophic lakes because they fix atmospheric nitrogen? Freshw Biol 49:690–708. doi:10. 1111/j.1365-2427.2004.01218.x
- Finlay K, Patoine A, Donald DB, Bogard MJ, Leavitt PR (2010) Experimental evidence that pollution with urea can degrade water quality in phosphorus-rich lakes of the Northern Great Plains. Limnol Oceanogr 55:1213–1230. doi:10.4319/lo.2010.55.3.1213
- Fishman DB, Adlerstein SA, Vanderploeg HA, Fahnenstiel GL, Scavia D (2009) Causes of phytoplankton changes in Saginaw Bay, Lake Huron, during the zebra mussel invasion. J Gt Lakes Res 35:482–495. doi:10.1016/j.jglr.2009. 08.003
- Gannon JE, Gannon SA (1975) Observations on the narcotization of crustacean zooplankton. Crustaceana 28:220–224. doi:10.2307/20102200
- Garton DW, McMahon R, Stoeckmann AM (2013) Limiting environmental factors and competitive interactions between zebra and quagga mussels in North America. In: Nalepa TF, Schloesser DW (eds) Quagga and zebra mussels, 2nd edn. CRC Press, Boca Raton, pp 383– 402
- Genkai-Kato M, Vadeboncoeur Y, Liboriussen L, Jeppesen E (2012) Benthic-planktonic coupling, regime shifts, and whole-lake primary production in shallow lakes. Ecology 93:619–631. doi:10.1890/10-2126.1
- Gerling AB, Browne RG, Gantzer PA, Mobley MH, Little JC, Carey CC (2014) First report of the successful operation of a side stream supersaturation hypolimnetic oxygenation system in a eutrophic, shallow reservoir. Water Res 67:129–143. doi:10.1016/j.watres.2014.09.002
- Geurts JJM, Smolders AJP, Verhoeven JTA, Roelofs JGM, Lamers LPM (2008) Sediment Fe:PO₄ ratio as a diagnostic and prognostic tool for the restoration of macrophyte biodiversity in fen waters. Freshw Biol 53:1–16
- Geurts JJM, Smolders AJP, Banach AM, van de Graaf JPM, Roelofs JGM, Lamers LPM (2010) The interaction between decomposition, net N and P mineralization and their mobilization to the surface water in fens. Water Res 44:3487–3495. doi:10.1016/j.watres.2010.03.030
- González Sagrario MA, Jeppesen E, Gomà J, Søndergaard M, Jensen JP, Lauridsen T, Landkildehus F (2005) Does high nitrogen loading prevent clear-water conditions in shallow lakes at moderately high phosphorus concentrations? Freshw Biol 50:27–41. doi:10.1111/j.1365-2427.2004. 01290.x
- Griffioen J (2006) Extent of immobilisation of phosphate during aeration of nutrient-rich, anoxic groundwater. J Hydrol 320:359–369
- Groenenberg JE, Chardon WJ, Koopmans GF (2013) Reducing phosphorus loading of surface water using iron-coated sand. J Environ Qual 42:250–259. doi:10.2134/jeq2012. 0344
- Gulati R, van Donk E (2002) Lakes in the Netherlands, their origin, eutrophication and restoration: state-of-the-art review. Hydrobiologia 478:73–106

- Hahn S, Bauer S, Klaassen M (2007) Estimating the contribution of carnivorous waterbirds to nutrient loading in freshwater habitats. Freshw Biol 52:2421–2433
- Hahn S, Bauer S, Klaassen M (2008) Quantification of allochthonous nutrient input into freshwater bodies by herbivorous waterbirds. Freshw Biol 53:181–193
- Hansen J, Reitzel K, Jensen H, Andersen F (2003) Effects of aluminum, iron, oxygen and nitrate additions on phosphorus release from the sediment of a Danish softwater lake. Hydrobiologia 492:139–149. doi:10.1023/A: 1024826131327
- He X, Pelaez M, Westrick JA, O'Shea KE, Hiskia A, Triantis T, Kaloudis T, Stefan MI, de la Cruz AA, Dionysiou DD (2012) Efficient removal of microcystin-LR by UV-C/ H₂O₂ in synthetic and natural water samples. Water Res 46:1501–1510. doi:10.1016/j.watres.2011.11.009
- Hecky RE, Smith REH, Barton DR, Guildford SJ, Taylor WD, Charlton MN, Howell T (2004) The nearshore phosphorus shunt: a consequence of ecosystem engineering by dreissenids in the Laurentian Great Lakes. Can J Fish Aquat Sci 61:1285–1293. doi:10.1139/f04-065
- Hickey CW, Gibbs MM (2009) Lake sediment phosphorus release management—decision support and risk assessment framework. N Z J Mar Freshw Res 43:819–856. doi:10.1080/00288330909510043
- Higgins SN, Vander Zanden MJ (2010) What a difference a species makes: a meta-analysis of dreissenid mussel impacts on freshwater ecosystems. Ecol Monogr 80:179–196
- Higgins SN, Vander Zanden MJ, Joppa LN, Vadeboncoeur Y (2011) The effect of dreissenid invasions on chlorophyll and the chlorophyll: total phosphorus ratio in north-temperate lakes. Can J Fish Aquat Sci 68:319–329. doi:10. 1139/F10-134
- Hilt S, Gross EM (2008) Can allelopathically active submerged macrophytes stabilise clear-water states in shallow lakes? Basic Appl Ecol 9:422–432. doi:10.1016/j.baae.2007.04. 003
- Hilt S, Gross EM, Hupfer M, Morscheid H, Mählmann J, Melzer A, Poltz J, Sandrock S, Scharf E-M, Schneider S, van de Weyer K (2006) Restoration of submerged vegetation in shallow eutrophic lakes—a guideline and state of the art in Germany. Limnol Ecol Manag Inland Waters 36:155–171. doi:10.1016/j.limno.2006.06.001
- Hilt S, Henschke I, Rücker J, Nixdorf B (2010) Can submerged macrophytes influence turbidity and trophic state in deep lakes? Suggestions from a case study. J Env Qual 39:725–733. doi:10.2134/jeq2009.0122
- Horgan MJ, Mills EL (1997) Clearance rates and filtering activity of zebra mussel (*Dreissena polymorpha*): implications for freshwater lakes. Can J Fish Aquat Sci 54:249–255. doi:10.1139/f96-276
- Howarth RW, Cole JJ (1985) Molybdenum availability, nitrogen limitation, and phytoplankton growth in natural waters. Science 229:653–655. doi:10.1126/science.229.4714.653
- Howarth RW, Marino R (2006) Nitrogen as the limiting nutrient for eutrophication in coastal marine ecosystems: evolving views over three decades. Limnol Oceanogr 51:364–376
- Howarth RW, Marino R, Cole JJ (1988a) Nitrogen fixation in freshwater, estuarine, and marine ecosystems. 2.

Biogeochemical controls. Limnol Oceanogr 33:688–701. doi:10.4319/lo.1988.33.4part2.0688

- Howarth RW, Marino R, Lane J, Cole JJ (1988b) Nitrogen fixation in freshwater, estuarine, and marine ecosystems. 1. Rates and importance. Limnol Oceanogr 33:669–687. doi:10.4319/lo.1988.33.4part2.0669
- Hudon C, Lalonde S, Gagnon P (2000) Ranking the effects of site exposure, plant growth form, water depth, and transparency on aquatic plant biomass. Can J Fish Aquat Sci 57:31–42. doi:10.1139/cjfas-57-S1-31
- Huisman J, Jonker RR, Zonneveld C, Weissing FJ (1999) Competition for light between phytoplankton species: experimental tests of mechanistic theory. Ecology 80:211–222. doi:10.1890/0012-9658(1999)080[0211: CFLBPS]2.0.CO;2
- Huisman J, Sharples J, Stroom JM, Visser PM, Kardinaal WEA, Verspagen JM, Sommeijer B (2004) Changes in turbulent mixing shift competition for light between phytoplankton species. Ecology 85:2960–2970
- Huisman J, Matthijs HCP, Visser PM (2006) Harmful cyanobacteria. Springer, Dordrecht
- Ibelings BW, Portielje R, Lammens EHRR, Noordhuis R, van den Berg MS, Joosse W, Meijer ML (2007) Resilience of alternative stable states during the recovery of shallow lakes from eutrophication: Lake Veluwe as a case study. Ecosystems 10:4–16. doi:10.1007/s10021-006-9009-4
- Ibelings BW, Backer LC, Kardinaal WEA, Chorus I (2014) Current approaches to cyanotoxin risk assessment and risk management around the globe. Harmful Algae 40:63–74. doi:10.1016/j.hal.2014.10.002
- Imai H, Chang K-H, Kusaba M, Nakano S-i (2008) Temperature-dependent dominance of Microcystis (Cyanophyceae) species: *M. aeruginosa* and *M. wesenbergii*. J Plankton Res 31:171–178. doi:10.1093/plankt/fbn110
- Interlandi SJ, Kilham SS (2001) Limiting resources and the regulation of diversity in phytoplankton communities. Ecology 82:1270–1282. doi:10.1890/0012-9658(2001)082 [1270:LRATRO]2.0.CO;2
- James C, Fisher J, Russell V, Collings S, Moss B (2005) Nitrate availability and hydrophyte species richness in shallow lakes. Freshw Biol 50:1049–1063. doi:10.1111/j.1365-2427.2005.01375.x
- Jančula D, Maršálek B (2011) Critical review of actually available chemical compounds for prevention and management of cyanobacterial blooms. Chemosphere 85:1415–1422. doi:10.1016/j.chemosphere.2011.08.036
- Janse JH (1997) A model of nutrient dynamics in shallow lakes in relation to multiple stable states. Hydrobiologia 342:1–8
- Janse JH (2005) Model studies on the eutrophication of shallow lakes and ditches. Dissertation, Wageningen University
- Janse JH, van Liere L (1995) PCLake: a modelling tool for the evaluation of lake restoration scenarios. Water Sci Technol 31:371–374
- Janse JH, Van Donk E, Aldenberg T (1998) A model study on the stability of the macrophyte-dominated state as affected by biological factors. Water Res 32:2696–2706
- Janse JH, De Senerpont Domis LN, Scheffer M, Lijklema L, van Liere L, Klinge M, Mooij WM (2008) Critical phosphorus loading of different types of shallow lakes and the consequences for management estimated with the ecosystem

model PCLake. Limnol Ecol Manag Inland Waters 38:203–219. doi:10.1016/j.limno.2008.06.001

- Janse JH, Scheffer M, Lijklema L, van Liere L, Sloot JS, Mooij WM (2010) Estimating the critical phosphorus loading of shallow lakes with the ecosystem model PCLake: sensitivity, calibration and uncertainty. Ecol Model 221:654–665. doi:10.1016/j.ecolmodel.2009.07.023
- Janssen ABG, Teurlincx S, An S, Janse JH, Paerl HW, Mooij WM (2014) Alternative stable states in large shallow lakes? J Gt Lakes Res 40:813–826. doi:10.1016/j.jglr.2014. 09.019
- Jensen HS, Reitzel K, Egemose S (2015) Evaluation of aluminum treatment efficiency on water quality and internal phosphorus cycling in six Danish lakes. Hydrobiologia 751:189–199. doi:10.1007/s10750-015-2186-4
- Jeppesen E, Jensen PJ, Kristensen P, Sondergaard M, Mortensen E, Sortkjaer O, Olrik OK (1990) Fish manipulation as a lake restoration tool in shallow, eutrophic, temperate lakes 2: threshold levels, longterm stability and conclusions. Hydrobiologia 200(201):219–227
- Jeppesen E, Jensen JP, Sondergaard M, Lauridsen T, Pedersen LJ, Jensen L (1997) Top-down control in freshwater lakes: the role of nutrient state, submerged macrophytes and water depth. Hydrobiologia 342:151–164
- Jeppesen E, Peder Jensen J, Søndergaard M, Lauridsen T, Landkildehus F (2000) Trophic structure, species richness and biodiversity in Danish lakes: changes along a phosphorus gradient. Freshw Biol 45:201–218
- Jeppesen E, Jensen JP, Søndergaard M (2002) Response of phytoplankton, zooplankton, and fish to re-oligotrophication: an 11 year study of 23 Danish lakes. Aquat Ecosyst Health Manag 5:31–43. doi:10.1080/14634980260199945
- Jeppesen E, Søndergaard M, Jensen JP, Lauridsen TL, Howard-Williams C, Kelly D (2003) Recovery from eutrophication; restoration of eutrophic lakes: a global perspective. In: Kumagai M, Vincent WF (eds) Freshwater management. Springer, Tokyo, pp 135–175
- Jeppesen E, Søndergaard M, Jensen JP, Havens KE, Anneville O, Carvalho L, Coveney MF, Deneke R, Dokulil MT, Foy B, Gerdeaux D, Hampton SE, Hilt S, Kangur K, Kohler J, Lammens EHHR, Lauridsen TL, Manca M, Miracle MR, Moss B, Noges P, Persson G, Phillips G, Portielje R, Romo S, Schelske CL, Straile D, Tatrai I, Willen E, Winder M (2005) Lake responses to reduced nutrient loading—an analysis of contemporary long-term data from 35 case studies. Freshw Biol 50:1747–1771. doi:10.1111/j.1365-2427.2005.01415.x
- Johengen TH, Vanderploeg HA, Liebig JR (2013) Effects of algal composition, seston stoichiometry, and feeding rate on zebra mussel (*Dreissena polymorpha*) nutrient excretion in two laurentian great lakes. In: Nalepa TF, Schloesser DW (eds) Quagga and zebra mussels, 2nd edn. CRC Press, Boca Raton, pp 445–460
- Jones GJ, Orr PT (1994) Release and degradation of microcystin following algaecide treatment of a *Microcystis aeruginosa* bloom in a recreational lake, as determined by HPLC and protein phosphatase inhibition assay. Water Res 28:871–876
- Jungo E, Visser PM, Stroom J, Mur LR (2001) Artificial mixing to reduce growth of the blue-green alga Microcystis in

Lake Nieuwe Meer, Amsterdam: an evaluation of 7 years of experience. Water Sci Technol Water Supply 1:17–23

- Kaplan-Levy R, Hadas O, Summers M, Rücker J, Sukenik A (2010) Akinetes: Dormant Cells of Cyanobacteria. In: Lubzens E, Cerda J, Clark M (eds) Dormancy and resistance in harsh environments. Springer, Berlin Heidelberg, pp 5–27
- Karatayev AY, Burlakova LE, Padilla DK (2014) Zebra versus quagga mussels: a review of their spread, population dynamics, and ecosystem impacts. Hydrobiologia 746:97–112. doi:10.1007/s10750-014-1901-x
- Kardinaal WEA (2007) Who's bad? Molecular identification reveals seasonal dynamics of toxic and non-toxic freshwater cyanobacteria. Dissertation, Universiteit van Amsterdam
- Kay SH, Quimby Jr PC, Ouzts JD (1982a) Hydrogen peroxide: a potential algaecide for aquaculture. In: Proceedings Southern weed science society (new perspectives in weed science). Delta State University, Cleveland, MS, pp 275–289
- Kay SH, Quimby PC Jr, Ouzts JD (1982b) Light enhances toxicity of H2O2 to aquatic weeds. In: Proceedings Southern weed science society (new perspectives in weed science). Delta State University, Cleveland, MS, pp 290–291
- Kay SH, Quimby PCJ, Ouzts JD (1984) Photo enchancement of hydrogen peroxide toxicity to submersed vascular plants and algae. J Aquat Plant Manage 22:25–34
- Klapper H (2003) Technologies for lake restoration. J Limnol 62:73–90
- Kleeberg A, Köhler A, Hupfer M (2012) How effectively does a single or continuous iron supply affect the phosphorus budget of aerated lakes? J Soils Sediments 12:1593–1603. doi:10.1007/s11368-012-0590-1
- Kleeberg A, Herzog C, Hupfer M (2013) Redox sensitivity of iron in phosphorus binding does not impede lake restoration. Water Res 47:1491–1502. doi:10.1016/j.watres.2012. 12.014
- Knoll LB, Sarnelle O, Hamilton SK, Kissman CEH, Wilson AE, Rose JB, Morgan MR (2008) Invasive zebra mussels (*Dreissena polymorpha*) increase cyanobacterial toxin concentrations in low-nutrient lakes. Can J Fish Aquat Sci 65:448–455. doi:10.1139/f07-181
- Köhler J, Hilt S, Adrian R, Nicklisch A, Kozerski HP, Walz N (2005) Long-term response of a shallow, moderately flushed lake to reduced external phosphorus and nitrogen loading. Freshw Biol 50:1639–1650. doi:10.1111/j.1365-2427.2005.01430.x
- Kolzau S, Wiedner C, Rücker J, Köhler J, Köhler A, Dolman AM (2014) Seasonal patterns of nitrogen and phosphorus limitation in four german lakes and the predictability of limitation status from ambient nutrient concentrations. PLoS ONE 9:e96065. doi:10.1371/journal.pone.0096065
- Körner S (2001) Development of submerged macrophytes in shallow Lake Müggelsee (Berlin, Germany) before and after its switch to the phytoplankton-dominated state. Arch Hydrobiol 152:395–409
- Körner S (2002) Loss of submerged macrophytes in shallow lakes in north-eastern Germany. Int Rev Hydrobiol 87:375–384

- Kosten S, Kamarainen A, Jeppesen E, van Nes EH, Peeters ETHM, Mazzeo N, Sass L, Hauxwell J, Hansel-Welch N, Lauridsen TL, Søndergaard M, Bachmann RW, Lacerot G, Scheffer M (2009) Climate-related differences in the dominance of submerged macrophytes in shallow lakes. Glob Change Biol 15:2503–2517. doi:10.1111/j.1365-2486.2009.01969.x
- Lacoul P, Freedman B (2006) Environmental influences on aquatic plants in freshwater ecosystems. Environ Rev 14:89–136. doi:10.1139/a06-001
- Lambert SJ, Davy AJ (2011) Water quality as a threat to aquatic plants: discriminating between the effects of nitrate, phosphate, boron and heavy metals on charophytes. N Phytol 189:1051–1059. doi:10.1111/j.1469-8137.2010. 03543.x
- Langeveld JG, Liefting HJ, Boogaard FC (2012) Uncertainties of stormwater characteristics and removal rates of stormwater treatment facilities: implications for stormwater handling. Water Res 46:6868–6880
- Lauwerijssen FM, Stook PJ, Egbring GAR, Jansen MHP (2015) Keeping draught depths and controlling sedimentation by making use of innovative geotextile constructions. In: CEDA Dredging Days 2015—innovative dredging solutions for ports. Central Dredging Association, Rotterdam
- Lee D-Y, Rhee G-Y (1999) Kinetics of growth and death in Anabaena flos-aquae (cyanobacteria) under light limitation and supersaturation. J Phycol 35:700–709. doi:10.1046/j. 1529-8817.1999.3540700.x
- Lelkova E, Rulik M, Hekera P, Dobias P, Dolejs P, Borovickova M, Poulickova A (2008) The influence of the coagulant PAX-18 on *Planktothrix agardhii* bloom in a shallow eutrophic fishpond. Fottea 8:147–154. doi:10.5507/fot. 2008.013
- Lewis WM, Wurtsbaugh WA (2008) Control of lacustrine phytoplankton by nutrients: erosion of the phosphorus paradigm. Int Rev Hydrobiol 93:446–465. doi:10.1002/ iroh.200811065
- Lewis WM, Wurtsbaugh WA, Paerl HW (2011) Rationale for control of anthropogenic nitrogen and phosphorus to reduce eutrophication of inland waters. Environ Sci Technol 45:10300–10305. doi:10.1021/es202401p
- Li L, Shao C, Lin T-F, Shen J, Yu S, Shang R, Yin D, Zhang K, Gao N (2014) Kinetics of cell inactivation, toxin release, and degradation during permanganation of *Microcystis aeruginosa*. Environ Sci Technol 48:2885–2892. doi:10. 1021/es405014g
- Lürling M, Faassen EJ (2013) Dog poisonings associated with a *Microcystis aeruginosa* bloom in the Netherlands. Toxins 5:556–567. doi:10.3390/toxins5030556
- Lürling M, Tolman Y (2014) Beating the blues: Is there any music in fighting cyanobacteria with ultrasound? Water Res 66:361–373. doi:10.1016/j.watres.2014.08.043
- Lürling M, van Oosterhout F (2013) Controlling eutrophication by combined bloom precipitation and sediment phosphorus inactivation. Water Res 47:6527–6537. doi:10.1016/j. watres.2013.08.019
- Lürling M, Meng D, Faassen E (2014) Effects of hydrogen peroxide and ultrasound on biomass reduction and toxin release in the cyanobacterium, *Microcystis aeruginosa*. Toxins 6:3260–3280. doi:10.3390/toxins6123260

- Lürling M, Waajen G, de Senerpont Domis LN (2015) Evaluation of several end-of-pipe measures proposed to control cyanobacteria. Aquat Ecol. doi:10.1007/s10452-015-9563v
- Marino R, Chan F, Howarth RW, Pace M, Likens GE (2002) Ecological and biogeochemical interactions constrain planktonic nitrogen fixation in estuaries. Ecosystems 5:719–725. doi:10.1007/s10021-002-0176-7
- Martin MD, Mackie GL, Baker MA (1993) Acute toxicity tests and pulsed-dose delayed mortality at 12 and 22°C in the zebra mussel (*Dreissena polymorpha*). Arch Environ Contam Toxicol 24:389–398. doi:10.1007/BF01128739
- Matthijs HCP, Visser PM, Reeze B, Meeuse J, Slot PC, Wijn G, Talens R, Huisman J (2012) Selective suppression of harmful cyanobacteria in an entire lake with hydrogen peroxide. Water Res 46:1460–1472
- Matthijs HCP, Jančula D, Visser PM, Maršálek B (2016) Existing and emerging cyanocidal compounds: new perspectives for cyanobacterial bloom mitigation. Aquat Ecol. doi:10.1007/s10452-016-9577-0
- Mayer CM, Burlakova LE, Eklöv P, Fitzgerald D, Karatayev AY, Ludsin SA, Millard S, Mills EL, Ostapenya AP, Rudstam LG, Zhu B, Zhukova TV (2013) Benthification of freshwater lakes; exotic mussels turning ecosystems upside down. In: Nalepa Thomas F, Schloesser Don W (eds) Quagga and zebra mussels. CRC Press, Boca Raton, pp 575–585
- Mehner T, Benndorf J, Kasprzak P, Koschel R (2002) Biomanipulation of lake ecosystems: successful applications and expanding complexity in the underlying science. Freshw Biol 47:2453–2465. doi:10.1046/j.1365-2427.2002.01003.
- Mehner T, Diekmann M, Gonsiorczyk T, Kasprzak P, Koschel R, Krienitz L, Rumpf M, Schulz M, Wauer G (2008) Rapid recovery from eutrophication of a stratified lake by disruption of internal nutrient load. Ecosystems 11:1142–1156. doi:10.1007/s10021-008-9185-5
- Meijer M-L (2000) Biomanipulation in the Netherlands; 15 years of experience. Dissertation, Wageningen Universiteit
- Mihaljević M, Špoljarić D, Stević F, Cvijanović V, Hackenberger Kutuzović B (2010) The influence of extreme floods from the River Danube in 2006 on phytoplankton communities in a floodplain lake: shift to a clear state. Limnol Ecol Manag Inland Waters 40:260–268. doi:10.1016/j. limno.2009.09.001
- Miller TE, Burns JH, Munguia P, Walters EL, Kneitel JM, Richards PM, Mouquet N, Buckley HL (2005) A critical review of twenty years' use of the resource-ratio theory. Am Nat 165:439–448
- Misson B, Donnadieu-Bernard F, Godon J-J, Amblard C, Latour D (2012a) Short- and long-term dynamics of the toxic potential and genotypic structure in benthic populations of Microcystis. Water Res 46:1438–1446. doi:10.1016/j. watres.2011.11.011
- Misson B, Sabart M, Amblard C, Latour D (2012b) Benthic survival of Microcystis: long-term viability and ability to transcribe microcystin genes. Harmful Algae 13:20–25. doi:10.1016/j.hal.2011.09.010
- Mitsch WJ, Gosselink JG (1993) Wetlands, 2nd edn. Nostrand Reinhold, New York

- Mooij WM, Trolle D, Jeppesen E, Arhonditsis G, Belolipetsky PV, Chitamwebwa DBR, Degermendzhy AG, DeAngelis DL, De Senerpont Domis LN, Downing AS, Elliott JA, Fragoso CR, Gaedke U, Genova SN, Gulati RD, Håkanson L, Hamilton DP, Hipsey MR, t'Hoen J, Hülsmann S, Los FH, Makler-Pick V, Petzoldt T, Prokopkin IG, Rinke K, Schep SA, Tominaga K, Van Dam AA, Van Nes EH, Wells SA, Janse JH (2010) Challenges and opportunities for integrating lake ecosystem modelling approaches. Aquat Ecol 44:633– 667. doi:10.1007/s10452-010-9339-3
- Moss B, Barker T, Stephen D, Williams AE, Balayla DJ, Beklioglu M, Carvalho L (2005) Consequences of reduced nutrient loading on a lake system in a lowland catchment: deviations from the norm? Freshw Biol 50:1687–1705. doi:10.1111/j.1365-2427.2005.01416.x
- Moss B, Jeppesen E, Søndergaard M, Lauridsen T, Liu Z (2013) Nitrogen, macrophytes, shallow lakes and nutrient limitation: resolution of a current controversy? Hydrobiologia 710:3–21. doi:10.1007/s10750-012-1033-0
- Müller S, Mitrovic S (2015) Phytoplankton co-limitation by nitrogen and phosphorus in a shallow reservoir: progressing from the phosphorus limitation paradigm. Hydrobiologia 744:255–269. doi:10.1007/s10750-014-2082-3
- Nalepa TF, Fahnenstiel GL (1995) Dreissena polymorpha in the Saginaw Bay, Lake Huron ecosystem: overview and perspective. J Gt Lakes Res 21:411–416
- Neumann T, Schernewski G (2005) An ecological model evaluation of two nutrient abatement strategies for the Baltic Sea. J Mar Syst 56:195–206. doi:10.1016/j.jmarsys.2004. 10.002
- Newcombe G, House J, Ho L, Baker P, Burch M (2010) Management strategies for cyanobacteria (blue-green algae): a guide for water utilities. Water Quality Research Australia (WQRA)/CRC for Water Quality and Treatment, Adelaide
- Nielsen A, Trolle D, Bjerring R, Søndergaard M, Olesen JE, Janse JH, Mooij WM, Jeppesen E (2014) Effects of climate and nutrient load on the water quality of shallow lakes assessed through ensemble runs by PCLake. Ecol Appl 24:1926–1944
- Niesar M, Arlinghaus R, Rennert B, Mehner T (2004) Coupling insights from a carp, *Cyprinus carpio*, angler survey with feeding experiments to evaluate composition, quality and phosphorus input of groundbait in coarse fishing. Fish Manag Ecol 11:225–235. doi:10.1111/j.1365-2400.2004. 00400.x
- Nõges P, Mischke U, Laugaste R, Solimini AG (2010) Analysis of changes over 44 years in the phytoplankton of Lake Võrtsjärv (Estonia): the effect of nutrients, climate and the investigator on phytoplankton-based water quality indices. Hydrobiologia 646:33–48. doi:10.1007/s10750-010-0178y
- Orihel DM, Bird DF, Brylinsky M, Chen H, Donald DB, Huang DY, Giani A, Kinniburgh D, Kling H, Kotak BG, Leavitt PR, Nielsen CC, Reedyk S, Rooney RC, Watson SB, Zurawell RW, Vinebrooke RD (2012) High microcystin concentrations occur only at low nitrogen-to-phosphorus ratios in nutrient-rich Canadian lakes. Can J Fish Aquat Sci 69:1457–1462. doi:10.1139/f2012-088
- Paerl HW (2009) Controlling eutrophication along the freshwater-marine continuum: dual Nutrient (N and P)

reductions are essential. Estuaries Coasts 32:593-601. doi:10.1007/s12237-009-9158-8

- Paerl HW, Huisman J (2008) Blooms like it hot. Science 320:57–58. doi:10.1126/science.1155398
- Paerl HW, Huisman J (2009) Climate change: a catalyst for global expansion of harmful cyanobacterial blooms. Environ Microbiol Rep 1:27–37. doi:10.1111/j.1758-2229. 2008.00004.x
- Paerl HW, Otten TG (2013) Harmful cyanobacterial blooms: causes, consequences, and controls. Microb Ecol 65:995–1010. doi:10.1007/s00248-012-0159-y
- Paerl HW, Scott JT (2010) Throwing fuel on the fire: synergistic effects of excessive nitrogen inputs and global warming on harmful algal blooms. Environ Sci Technol 44:7756–7758. doi:10.1021/es102665e
- Paerl HW, Fulton RS, Moisander PH, Dyble J (2001) Harmful freshwater algal blooms, with an emphasis on cyanobacteria. Sci World J 1:76–113. doi:10.1100/tsw.2001.16
- Paerl HW, Valdes LM, Joyner AR, Piehler MF, Lebo ME (2004) Solving problems resulting from solutions: evolution of a dual nutrient management strategy for the eutrophying Neuse River Estuary, North Carolina. Environ Sci Technol 38:3068–3073. doi:10.1021/es0352350
- Paerl HW, Xu H, McCarthy MJ, Zhu G, Qin B, Li Y, Gardner WS (2011) Controlling harmful cyanobacterial blooms in a hyper-eutrophic lake (Lake Taihu, China): the need for a dual nutrient (N&P) management strategy. Water Res 45:1973–1983. doi:10.1016/j.watres.2010.09.018
- Pan G, Zhang M-M, Chen H, Zou H, Yan H (2006a) Removal of cyanobacterial blooms in Taihu Lake using local soils.
 I. Equilibrium and kinetic screening on the flocculation of *Microcystis aeruginosa* using commercially available clays and minerals. Environ Pollut 141:195–200. doi:10. 1016/j.envpol.2005.08.041
- Pan G, Zou H, Chen H, Yuan X (2006b) Removal of harmful cyanobacterial blooms in Taihu Lake using local soils III. Factors affecting the removal efficiency and an in situ field experiment using chitosan-modified local soils. Environ Pollut 141:206–212. doi:10.1016/j.envpol.2005.08.047
- Paterson MJ, Schindler DW, Hecky RE, Findlay DL, Rondeau KJ (2011) Comment: lake 227 shows clearly that controlling inputs of nitrogen will not reduce or prevent eutrophication of lakes. Limnol Oceanogr 56:1545–1547. doi:10.4319/lo.2011.56.4.1545
- Penn C, McGrath J, Bowen J, Wilson S (2014) Phosphorus removal structures: a management option for legacy phosphorus. J Soil Water Conserv 69:51A–56A. doi:10. 2489/jswc.69.2.51A
- Peñuelas J, Poulter B, Sardans J, Ciais P, van der Velde M, Bopp L, Boucher O, Godderis Y, Hinsinger P, Llusia J, Nardin E, Vicca S, Obersteiner M, Janssens IA (2013) Human-induced nitrogen–phosphorus imbalances alter natural and managed ecosystems across the globe. Nat Commun 4:2934. doi:10.1038/ncomms3934
- Peterson HG, Hrudey SE, Cantin IA, Perley TR, Kenefick SL (1995) Physiological toxicity, cell membrane damage and the release of dissolved organic carbon and geosmin by *Aphanizomenon flos-aquae* after exposure to water treatment chemicals. Water Res 29:1515–1523. doi:10.1016/ 0043-1354(94)00300-V

- Pitt R, Voorhees J, Burger C (2012) Regional stormwater quality model calibration using the national stormwater quality database. In: World environmental and water resources congress 2012. American Society of Civil Engineers, pp 3628–3641
- Pomati F, Matthews B, Jokela J, Schildknecht A, Ibelings BW (2012) Effects of re-oligotrophication and climate warming on plankton richness and community stability in a deep mesotrophic lake. Oikos 121:1317–1327. doi:10.1111/j. 1600-0706.2011.20055.x
- Post DM, Taylor JP, Kitchell JF, Olson MH, Schindler DE, Herwig BR (1998) The role of migratory waterfowl as nutrient vectors in a managed wetland. Conserv Biol 12:910–920
- Pot R, ter Heerdt GNJ (2014) Succession dynamics of aquatic lake vegetation after restoration measures: increased stability after 6 years of development. Hydrobiologia. doi:10. 1007/s10750-014-1835-3
- Quimby PCJ (1981) Preliminary evaluation of hydrogen peroxide as a potential herbicide for aquatic weeds. J Aquat Plant Manag 19:53–55
- Raikow DF, Sarnelle O, Wilson AE, Hamilton SK et al (2004) Dominance of the noxious cyanobacterium *Microcystis aeruginosa* in low-nutrient lakes is associated with exotic zebra mussels. Limnol Oceanogr 49:482–487
- Rakko A, Seppälä J (2014) Effect of salinity on the growth rate and nutrient stoichiometry of two Baltic Sea filamentous cyanobacterial species. Est J Ecol 63:55. doi:10.3176/eco. 2014.2.01
- Rast W, Lee GF (1978) Summary analysis of the North American (US Portion) OCED eutrophication project: nutrient loading-lake response relationships and trophic state indices. Environmental Protection Agency (EPA)
- Rast W, Thornton JA (2005) The phosphorus loading concept and the OECD eutrophication programme: origin, application and capabilities. In: O'Sullivan PE, Reynolds CS (eds) The lakes handbook. Blackwell Science Ltd, MA, USA, pp 354–385
- Rast W, Jones RA, Lee GF (1983) Predictive capability of U.S. OECD phosphorus loading-eutrophication response models. J Water Pollut Control Fed 55:990–1003
- Reynolds CS (1984) The ecology of freshwater phytoplankton. Cambridge University Press, Cambridge
- Reynolds CS (1999) Non-determinism to probability, or N:P in the community ecology of phytoplankton. Arch Für Hydrobiol Organ Lnternationalen Ver Fuer Theor Angew Limnol 146:23–35
- Rip WJ (2007) Cyclic state shifts in a restored shallow lake. Dissertation, Wageningen Universiteit
- Rip WJ, Ouboter M, van Nes EH, Beltman B (2005) Oscillation of a shallow lake ecosystem upon reduction in external phosphorus load. Arch Für Hydrobiol 164:387–409. doi:10.1127/0003-9136/2005/0164-0387
- Robertson GP, Vitousek PM (2009) Nitrogen in agriculture: balancing the cost of an essential resource. Annu Rev Environ Resour 34:97–125. doi:10.1146/annurev.environ. 032108.105046
- Robson BJ, Hamilton DP (2003) Summer flow event induces a cyanobacterial bloom in a seasonal Western Australian estuary. Mar Freshw Res 54:139–151. doi:10.1071/MF02090

- Roy ED, Martin JF, Irwin EG, Conroy JD, Culver DA et al (2010) Transient social–ecological stability: the effects of invasive species and ecosystem restoration on nutrient management compromise in Lake Erie. Ecol Soc 15:20
- Sachse R, Petzoldt T, Blumstock M, Moreira S, Pätzig M, Rücker J, Janse JH, Mooij WM, Hilt S (2014) Extending one-dimensional models for deep lakes to simulate the impact of submerged macrophytes on water quality. Environ Model Softw 61:410–423. doi:10.1016/j.envsoft. 2014.05.023
- Sas H (ed) (1989) Lake restoration by reduction of nutrient loading: expectations, experiences, extrapolations. Hans Richarz Publikations-Service, Sankt Augustin
- Sawyer CN (1947) Fertilization of lakes by agricultural and urban drainage. J N Engl Water Works Assoc 61:109– 127
- Sawyer CN (1952) Some new aspects of phosphates in relation to lake fertilization. Sew Ind Wastes 24:768–776
- Schauser I, Chorus I, Lewandowski J (2006) Effects of nitrate on phosphorus release: comparison of two Berlin lakes. Acta Hydrochim Hydrobiol 34:325–332. doi:10.1002/aheh. 200500632
- Scheffer M (1990) Multiplicity of stable states in freshwater systems. Hydrobiologia 200–201:475–486. doi:10.1007/ BF02530365
- Scheffer M (2001) Ecology of shallow lakes. Kluwer Academic Publishers, Dordrecht
- Scheffer M (2004) Ecology of shallow lakes. Kluwer Academic Publishers, Dordrecht
- Scheffer M, Carpenter SR (2003) Catastrophic regime shifts in ecosystems: linking theory to observation. Trends Ecol Evol 18:648–656. doi:10.1016/j.tree.2003.09.002
- Scheffer M, van Nes EH (2007) Shallow lakes theory revisited: various alternative regimes driven by climate, nutrients, depth and lake size. Hydrobiologia 584:455–466. doi:10. 1007/s10750-007-0616-7
- Scheffer M, Hosper SH, Meijer M-L, Moss B, Jeppesen E (1993) Alternative equilibria in shallow lakes. Trends Ecol Evol 8:275–279. doi:10.1016/0169-5347(93)90254-M
- Scheffer M, Carpenter S, Foley JA, Folke C, Walker B (2001) Catastrophic shifts in ecosystems. Nature 413:591–596. doi:10.1038/35098000
- Schernewski G, Neumann T (2002) Impact of river basin management on the Baltic Sea: ecological and economical implications of different nutrient load reduction strategies. Miedzyzdroje, Poland
- Schindler DW (1974) Eutrophication and recovery in experimental lakes: implications for lake management. Science 184:897–899
- Schindler DW (1977) Evolution of phosphorus limitation in lakes. Science 195:260–262. doi:10.1126/science.195. 4275.260
- Schindler DW (2012) The dilemma of controlling cultural eutrophication of lakes. Proc R Soc B Biol Sci 279:4322–4333. doi:10.1098/rspb.2012.1032
- Schindler DW, Hecky RE, Findlay DL, Stainton MP, Parker BR, Paterson MJ, Beaty KG, Lyng M, Kasian SEM (2008) Eutrophication of lakes cannot be controlled by reducing nitrogen input: results of a 37-year whole-ecosystem experiment. Proc Natl Acad Sci 105:11254–11258. doi:10. 1073/pnas.0805108105

- Schmidt LJ, Gaikowski MP, Gingerich WH (2006) Environmental assessment for the use of hydrogen peroxide in aquaculture for treating external fungal and bacterial diseases of cultured fish and fish eggs. U.S. Geologic al Survey (USGS), Wisconsin
- Schutten J, Dainty J, Davy AJ (2005) Root anchorage and its significance for submerged plants in shallow lakes. J Ecol 93:556–571. doi:10.1111/j.1365-2745.2005.00980.x
- Scott JT, McCarthy MJ (2010) Nitrogen fixation may not balance the nitrogen pool in lakes over timescales relevant to eutrophication management. Limnol Oceanogr 55:1265–1270. doi:10.4319/lo.2010.55.3.1265
- Sharpley A, Jarvie HP, Buda A, May L, Spears B, Kleinman P (2013) Phosphorus legacy: overcoming the effects of past management practices to mitigate future water quality impairment. J Environm Qual 42:1308–1326
- Sheppard SC, Sheppard MI, Long J, Sanipelli B, Tait J (2006) Runoff phosphorus retention in vegetated field margins on flat landscapes. Can J Soil Sci 86:871–884. doi:10.4141/ S05-072
- Singh DP, Kshatriya K (2002) Characterization of salinity-tolerant mutant of *Anabaena doliolum* exhibiting multiple stress tolerance. Curr Microbiol 45:165–170. doi:10.1007/ s00284-001-0112-7
- Smith VH (1983) Low nitrogen to phosphorus ratios favor dominance by blue-green algae in lake phytoplankton. Science 221:669–671
- Smith VH, Schindler DW (2009) Eutrophication science: where do we go from here? Trends Ecol Evol 24:201–207. doi:10. 1016/j.tree.2008.11.009
- Smolders AJP, Lamers LPM, Lucassen ECHET, van der Velde G, Roelofs JGM (2006) Internal eutrophication: how it works and what to do about it—a review. Chem Ecol 22:93–111
- Sollie S, Janse JH, Mooij WM, Coops H, Verhoeven JTA (2008) The contribution of marsh zones to water quality in Dutch shallow lakes: a modeling study. Environ Manag 42:1002–1016. doi:10.1007/s00267-008-9121-7
- Søndergaard M, Jensen PJ, Jeppesen E (2001) Retention and internal loading of phosphorus in shallow, eutrophic lakes. Sci World J 1:427–442
- Søndergaard M, Jensen J, Jeppesen E (2003) Role of sediment and internal loading of phosphorus in shallow lakes. Hydrobiologia 506–509:135–145. doi:10.1023/B:HYDR. 0000008611.12704.dd
- Søndergaard M, Jensen JP, Jeppesen E (2005a) Seasonal response of nutrients to reduced phosphorus loading in 12 Danish lakes. Freshw Biol 50:1605–1615. doi:10.1111/j. 1365-2427.2005.01412.x
- Søndergaard M, Jeppesen E, Jensen JP (2005b) Pond or lake: Does it make any difference? Arch Für Hydrobiol 162:143–165. doi:10.1127/0003-9136/2005/0162-0143
- Søndergaard M, Jeppesen E, Jensen JP, Lildal Amsinck S (2005c) Water framework directive: ecological classification of Danish lakes. J Appl Ecol 42:616–629. doi:10.1111/ j.1365-2664.2005.01040.x
- Søndergaard M, Jeppesen E, Lauridsen TL, Skov C, van Nes EH, Roijackers R, Lammens E, Portielje R (2007) Lake restoration: successes, failures and long-term effects. J Appl Ecol 44:1095–1105. doi:10.1111/j.1365-2664. 2007.01363.x

- Søndergaard M, Liboriussen L, Pedersen AR, Jeppesen E (2008) Lake restoration by fish removal: short- and long-term effects in 36 Danish lakes. Ecosystems 11:1291–1305. doi:10.1007/s10021-008-9193-5
- Søndergaard M, Bjerring R, Jeppesen E (2013) Persistent internal phosphorus loading during summer in shallow eutrophic lakes. Hydrobiologia 710:95–107. doi:10.1007/ s10750-012-1091-3
- Sousa R, Novais A, Costa R, Strayer DL (2014) Invasive bivalves in fresh waters: impacts from individuals to ecosystems and possible control strategies. Hydrobiologia 735:233–251. doi:10.1007/s10750-012-1409-1
- Spears BM, Meis S, Anderson A, Kellou M (2013) Comparison of phosphorus (P) removal properties of materials proposed for the control of sediment p release in UK lakes. Sci Total Environ 442:103–110. doi:10.1016/j.scitotenv.2012.09. 066
- Sterner RW (2008) On the phosphorus limitation paradigm for lakes. Int Rev Hydrobiol 93:433–445. doi:10.1002/iroh. 200811068
- Stigebrandt A, Kalén O (2013) Improving oxygen conditions in the deeper parts of Bornholm Sea by pumped injection of winter water. Ambio 42:587–595. doi:10.1007/s13280-012-0356-4
- Stigebrandt A, Liljebladh B, de Brabandere L, Forth M, Granmo Å, Hall P, Hammar J, Hansson D, Kononets M, Magnusson M, Norén F, Rahm L, Treusch AH, Viktorsson L (2014) An experiment with forced oxygenation of the deepwater of the anoxic By Fjord. AMBIO, Western Sweden. doi:10. 1007/s13280-014-0524-9
- Stoner D, Penn C, McGrath J, Warren J (2012) Phosphorus removal with by-products in a flow-through setting. J Environ Qual 41:654–663
- Strand JA, Weisner SE (2001) Dynamics of submerged macrophyte populations in response to biomanipulation. Freshw Biol 46:1397–1408
- Tang H, Vanderploeg HA, Johengen TH, Liebig JR (2014) Quagga mussel (*Dreissena rostriformis bugensis*) selective feeding of phytoplankton in Saginaw Bay. J Gt Lakes Res 40:83–94. doi:10.1016/j.jglr.2013.11.011
- Teubner K, Feyerabend R, Henning M, Nicklisch A, Woitke P, Kohl JG (1999) Alternative blooming of *Aphanizomenon flos-aquae* or *Planktothrix agardhii* induced by the timing of the critical nitrogen: phosphorus ratio in hypertrophic riverine lakes. Ergeb Limnol 54:325–344
- Tilman D (1986) Resources, competition and the dynamics of plant communities. In: Crawley M (ed) Plant ecology. Blackwell Scientific Publications, Oxford, England, pp 51–75
- Tilman D, Kilham SS, Kilham P (1982) Phytoplankton community ecology: the role of limiting nutrients. Annu Rev Ecol Syst 13:349–372
- Tonk L, Bosch K, Visser PM, Huisman J (2007) Salt tolerance of the harmful cyanobacterium *Microcystis aeruginosa*. Aquat Microb Ecol 46:117–123
- Trolle D, Jørgensen TB, Jeppesen E (2008) Predicting the effects of reduced external nitrogen loading on the nitrogen dynamics and ecological state of deep Lake Ravn, Denmark, using the DYRESM–CAEDYM model. Integr Approach Limnol Res Basic Appl Empir Theor 38:220–232. doi:10.1016/j.limno.2008.05.009

- 575
- Trolle D, Elliott JA, Mooij WM, Janse JH, Bolding K, Hamilton DP, Jeppesen E (2014) Advancing projections of phytoplankton responses to climate change through ensemble modelling. Environ Model Softw 61:371–379. doi:10. 1016/j.envsoft.2014.01.032
- Turner A, Ruhl N (2007) Phosphorus loadings associated with a park tourist attraction: limnological consequences of feeding the fish. Environ Manag 39:526–533. doi:10.1007/ s00267-005-0155-9
- URL: PCLakeMeta Metamodel PCLake—Planbureau voor de Leefomgeving. http://themasites.pbl.nl/modellen/pclake/ index.php. Accessed 29 Oct 2013
- Vadeboncoeur Y, Jeppesen E, Zanden MJV, Schierup H-H, Christoffersen K, Lodge DM (2003) From Greenland to green lakes: cultural eutrophication and the loss of benthic pathways in lakes. Limnol Oceanogr 48:1408–1418. doi:10.4319/lo.2003.48.4.1408
- van Geest GJ, Roozen FCJM, Coops H, Roijackers RMM, Buijse AD, Peeters ETHM, Scheffer M (2003) Vegetation abundance in lowland flood plan lakes determined by surface area, age and connectivity. Freshw Biol 48:440–454. doi:10.1046/j.1365-2427.2003.01022.x
- van Geest GJ, Coops H, Roijackers RMM, Buijse AD, Scheffer M (2005) Succession of aquatic vegetation driven by reduced water-level fluctuations in floodplain lakes. J Appl Ecol 42:251–260. doi:10.1111/j.1365-2664.2005.00995.x
- Van Hullebusch E, Deluchat V, Chazal PM, Baudu M (2002) Environmental impact of two successive chemical treatments in a small shallow eutrophied lake: Part I. Case of aluminium sulphate. Environ Pollut 120:617–626
- van Liere L, Gulati RD (1992) Restoration and recovery of shallow eutrophic lake ecosystems in the Netherlands. Kluwer Academic Publishers, Dordrecht/Boston/London
- van Nes EH, Rip WJ, Scheffer M (2007) A theory for cyclic shifts between alternative states in shallow lakes. Ecosystems 10:17–28. doi:10.1007/s10021-006-0176-0
- van Nes EH, Noordhuis R, Lammens EHHR, Portielje R, Reeze B, Peeters ETHM (2008) Modelling the effects of diving ducks on zebra mussels *Dreissena polymorpha* in lakes. Ecol Model 211:481–490. doi:10.1016/j.ecolmodel.2007. 10.001
- van Oosterhout F, Lürling M (2011) Effects of the novel "Flock & Lock" lake restoration technique on Daphnia in Lake Rauwbraken (The Netherlands). J Plankton Res 33:255–263
- van Puijenbroek PJTM, Janse JH, Knoop JM (2004) Integrated modelling for nutrient loading and ecology of lakes in The Netherlands. Ecol Model 174:127–141. doi:10.1016/j. ecolmodel.2004.01.002
- Vanderploeg HA, Liebig JR, Carmichael WW, Agy MA, Johengen TH, Fahnenstiel GL, Nalepa TF (2001) Zebra mussel (*Dreissena polymorpha*) selective filtration promoted toxic Microcystis blooms in Saginaw Bay (Lake Huron) and Lake Erie. Can J Fish Aquat Sci 58:1208–1221. doi:10.1139/cjfas-58-6-1208
- Vanderploeg HA, Nalepa TF, Jude DJ, Mills EL, Holeck KT, Liebig JR, Grigorovich IA, Ojaveer H (2002) Dispersal and emerging ecological impacts of Ponto–Caspian species in the Laurentian Great Lakes. Can J Fish Aquat Sci 59:1209–1228. doi:10.1139/f02-087
- Vanderploeg HA, Johengen TH, Liebig JR (2009) Feedback between zebra mussel selective feeding and algal

composition affects mussel condition: did the regime changer pay a price for its success? Freshw Biol 54:47–63. doi:10.1111/j.1365-2427.2008.02091.x

- Vanderploeg HA, Wilson AE, Johengen TH, Bressie JD, Sarnelle O, Liebig JR, Robinson SD, Horst GP (2013) Role of selective grazing by Dreissenid Mussels in promoting toxic Microcystis blooms and other changes in phytoplankton composition in the great lakes. In: Nalepa TF, Schloesser DW (eds) Quagga and zebra mussels: biology, impacts and control. CRC Press, Boca Raton, pp 509–523
- Vašek M, Prchalová M, Peterka J, Ketelaars HAM, Wagenvoort AJ, Čech M, Draštík V, Říha M, Jůza T, Kratochvíl M, Mrkvička T, Blabolil P, Boukal DS, Duras J, Kubečka J (2013) The utility of predatory fish in biomanipulation of deep reservoirs. Ecol Eng 52:104–111. doi:10.1016/j. ecoleng.2012.12.100
- Veraart AJ, de Bruijne WJJ, de Klein JJM, Peeters ETHM, Scheffer M (2011) Effects of aquatic vegetation type on denitrification. Biogeochem Int J 104:267–274
- Verspagen JMH, Snelder EOFM, Visser PM, Huisman J, Mur LR, Ibelings BW (2004) Recruitment of benthic Microcystis (Cyanophyceae) to the water column: internal buoyancy changes or resuspension? J Phycol 40:260–270. doi:10.1111/j.1529-8817.2004.03174.x
- Verspagen JMH, Snelder EOFM, Visser PM, Jöhnk KD, Ibelings BW, Mur Luuc R, Huisman J (2005) Benthic–pelagic coupling in the population dynamics of the harmful cyanobacterium Microcystis. Freshw Biol 50:854–867. doi:10.1111/j.1365-2427.2005.01368.x
- Verspagen JM, Passarge J, Jöhnk KD, Visser PM, Peperzak L, Boers P, Laanbroek HJ, Huisman J (2006a) Water management strategies against toxic Microcystis blooms in the Dutch delta. Ecol Appl 16:313–327
- Verspagen JM, Visser PM, Huisman J (2006b) Aggregation with clay causes sedimentation of the buoyant cyanobacteria Microcystis spp. Aquat Microb Ecol 44:165–174
- Visser PM, Ibelings BW, van der Veer B, Koedood J, Mur L (1996) Artificial mixing prevents nuisance blooms of the cyanobacterium Microcystis in Lake Nieuwe Meer, the Netherlands. Freshw Biol 36:435–450
- Visser PM, Passarge J, Mur LR (1997) Modelling vertical migration of the cyanobacterium Microcystis. Hydrobiologia 349:99–109
- Visser PM, Ibelings BW, Bormans M, Huisman J (2016) Artificial mixing to control cyanobacterial blooms: a review. Aquat Ecol. doi:10.1007/s10452-015-9537-0
- Vollenweider RA (1968) Scientific fundamentals of the eutrophication of lakes and flowing waters, with particular reference to nitrogen and phosphorus as factors in eutrophication. OECD, Paris
- Vollenweider RA (1975) Input–output models with special reference to phosphorus loading concept in limnology. Schweiz Z Für Hydrol 37:53–84. doi:10.1007/ BF02505178
- Vymazal J (2011) Constructed wetlands for wastewater treatment: five decades of experience. Environ Sci Technol 45:61–69. doi:10.1021/es101403q
- Wagner C, Adrian R (2011) Consequences of changes in thermal regime for plankton diversity and trait composition in a polymictic lake: a matter of temporal scale. Freshw Biol 56:1949–1961. doi:10.1111/j.1365-2427.2011.02623.x

- Wallace BB, Hamilton DP (1999) The effect of variations in irradiance on buoyancy regulation in *Microcystis aeruginosa*. Limnol Oceanogr 44:273–281
- Wallace BB, Bailey MC, Hamilton DP (2000) Simulation of vertical position of buoyancy regulating *Microcystis aeruginosa* in a shallow eutrophic lake. Aquat Sci 62:320–333
- Watson SB, McCauley E, Downing JA (1997) Patterns in phytoplankton taxonomic composition across temperate lakes of differing nutrient status. Limnol Oceanogr 42:487–495
- Weenink EFJ, Luimstra VM, Schuurmans JM, Van Herk MJ, Visser PM, Matthijs HCP (2015) Combatting cyanobacteria with hydrogen peroxide: a laboratory study on the consequences for phytoplankton community and diversity. Front Microbiol 6:714. doi:10.3389/fmicb.2015.00714
- Welch EB, Cooke GD (1995) Internal phosphorus loading in shallow lakes: importance and control. Lake Reserv Manag 11:273–281. doi:10.1080/07438149509354208
- White JD, Kaul RB, Knoll LB, Wilson AE, Sarnelle O (2011) Large variation in vulnerability to grazing within a population of the colonial phytoplankter, *Microcystis aeruginosa*. Limnol Oceanogr 56:1714–1724
- Wilson AE, Wilson WA, Hay ME (2006) Intraspecific variation in growth and morphology of the bloom-forming cyanobacterium *Microcystis aeruginosa*. Appl Environ Microbiol 72:7386–7389. doi:10.1128/AEM.00834-06
- Wojtal-Frankiewicz A, Frankiewicz P (2011) The impact of pelagic (*Daphnia longispina*) and benthic (*Dreissena polymorpha*) filter feeders on chlorophyll and nutrient concentration. Limnol Ecol Manag Inland Waters 41:191–200. doi:10.1016/j.limno.2010.09.001
- Xu H, Paerl HW, Qin B, Zhu G, Gao G et al (2010) Nitrogen and phosphorus inputs control phytoplankton growth in eutrophic Lake Taihu, China. Limnol Oceanogr 55:420
- Xu D, Ding S, Sun Q, Zhong J, Wu W, Jia F (2012) Evaluation of in situ capping with clean soils to control phosphate release from sediments. Sci Total Environ 438:334–341. doi:10.1016/j.scitotenv.2012.08.053
- Yang M, Lin J, Zhan Y, Zhang H (2014) Adsorption of phosphate from water on lake sediments amended with zirconium-modified zeolites in batch mode. Ecol Eng 71:223–233. doi:10.1016/j.ecoleng.2014.07.035
- Zamparas M, Zacharias I (2014) Restoration of eutrophic freshwater by managing internal nutrient loads. A review. Sci Total Environ 496:551–562. doi:10.1016/j.scitotenv. 2014.07.076
- Zamyadi A, Fan Y, Daly RI, Prévost M (2013) Chlorination of *Microcystis aeruginosa*: toxin release and oxidation, cellular chlorine demand and disinfection by-products formation. Water Res 47:1080–1090. doi:10.1016/j.watres. 2012.11.031
- Zamyadi A, Coral LA, Barbeau B, Dorner S, Lapolli FR, Prévost M (2015) Fate of toxic cyanobacterial genera from natural bloom events during ozonation. Water Res 73:204–215. doi:10.1016/j.watres.2015.01.029
- Zou H, Pan G, Chen H, Yuan X (2006) Removal of cyanobacterial blooms in Taihu Lake using local soils II. Effective removal of Microcystis aeruginosa using local soils and sediments modified by chitosan. Environ Pollut 141:201–205. doi:10.1016/j.envpol.2005.08.042